
Dissemination of Ceramic Pot Filters by Pure Home Water in Northern Ghana

by Susan Murcott Senior Lecturer, Civil & Env. Eng. Dept. MIT DLab III Lecture April 26,2007



Ghana Water/Sanitation Background



GHANA – Water & Sanitation Access and Millennium Development Goal (MDG) Targets

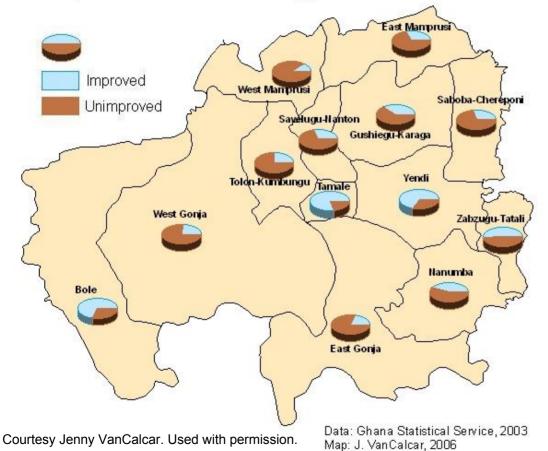
	2000		MDG - 2015			
	Pop (m)	Access (m)	Acces s (%)	Pop (m)	Access (m)	Access (%)
Rural	11.8	5.2	44%	17.1	12.5	73%
Urban	8.4	5.1	61%	13	11.4	88%
Total	20.2	10.3	51%	30.1	23.9	79 %
Rural	11.8	1.3	11%	19.3	10.8	56%
Urban	8.4	3.4	40%	15.1	12.1	80%
Total	20.2	4.7	23%	34.4	22.9	67%
	Urban <i>Total</i> Rural Urban	(m) Rural 11.8 Urban 8.4 Total 20.2 Rural 11.8 Urban 8.4	Pop (m)Access (m)Rural11.85.2Urban8.45.1Total20.210.3Rural11.81.3Urban8.43.4	Pop (m)Access (m)Access s (%)Rural11.85.244%Urban8.45.161%Total20.210.351%Rural11.81.311%Urban8.43.440%	Pop (m)Access (m)Access s (%)Pop (m)Rural11.85.244%17.1Urban8.45.161%13Total20.210.351%30.1Rural11.81.311%19.3Urban8.43.440%15.1	Pop (m)Access (m)Access s (%)Pop (m)Access (m)Rural11.85.244%17.112.5Urban8.45.161%1311.4Total20.210.351%30.123.9Rural11.81.311%19.310.8Urban8.43.440%15.112.1

PROGRESS TOWARDS MDGs (2002) (Ampomah, B., 2004)

	Goal 1 Eradicate extreme poverty and hunger	Goal 4 Reduce child mortality	Ensure e	ioal 7 nvironmental ainability
Country	Target Halve the proportion of people suffering from hunger	Target Reduce under five and infant mortality rates by two-thirds	Target Halve the proportion of people without sustainable access to improved water and basic sanitation	
	Undernourished people (as % of total pop)	Under-five mortality rate (Per 1,000 live births)	Population with improved access to water sources (%)	Population with improved access to basic sanitation (%)
Ghana	On track	Off track	Off track	Off track
Mali	Off track	Off track	On track	Off track
Niger	Off track	Off track	Off track	Off track

50% (0.9 million out of 1.8 million people) in Northern Region, Ghana currently use an unimproved source

Percentage Use of Improved and Unimproved Drinking Water Sources

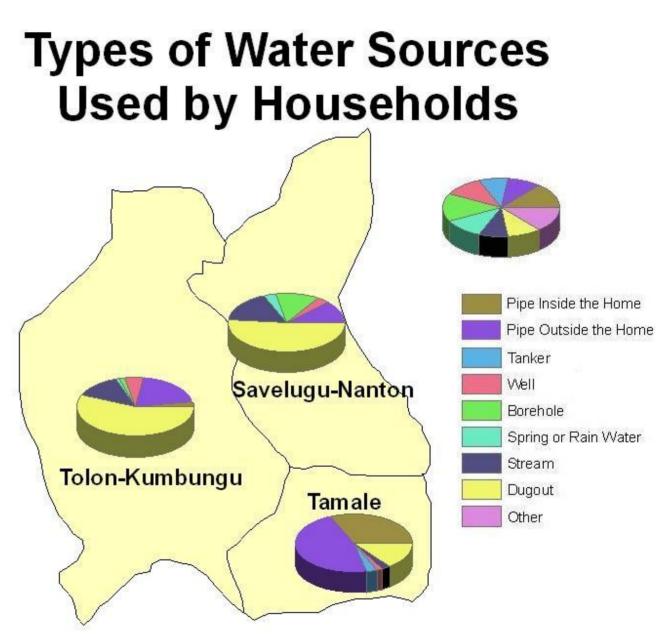


- Improved Sources
 - Boreholes
 - Household connection
 - Public standpipe
 - Rainwater harvesting
 - Protected springs and dug wells
- Unimproved Sources
 - All surface water sources
 - Unprotected springs and dug wells
 - Tanker trucks
 - Vendor water

Close-up 3 districts in Northern Region, Ghana by type of supply.

Note: District capital Tamale, has a municipal water treatment plant and major piped supply.

Note: Neighboring districts, Tolon and Savelugu, have dugouts as major sources.



Data: Ghana Statistical Service, 2003 Map: J. VanCalcar, 2006

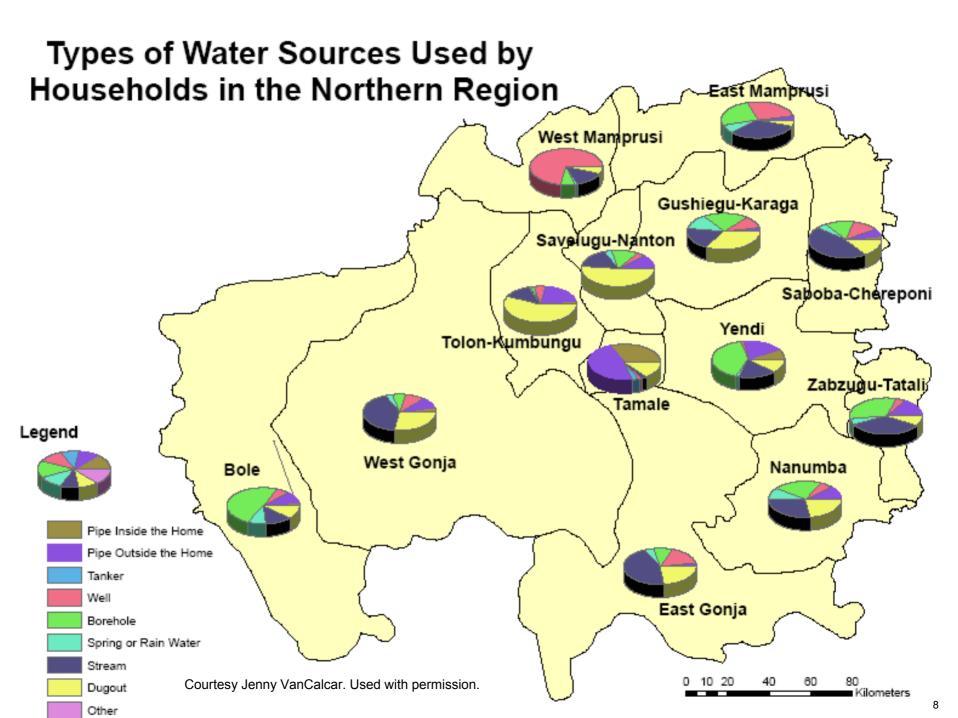
These are typical unimproved sources, called "dugouts" or dams.





Kaleriga Dam

Ghanasco Muali Dam



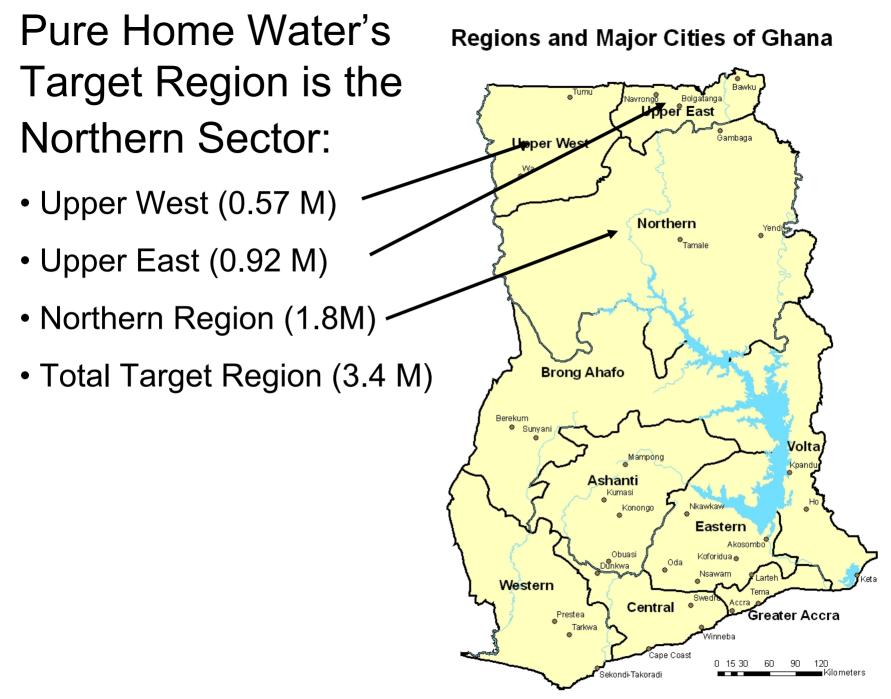
Pure Home Water

- Pure Home Water (PHW) is a social enterprise founded in 2005 which aims to provide safe drinking water via household water treatment and safe storage (HWTS) in Northern Ghana
- Our HWTS products reduce diarrhea, guinea worm and other water-related diseases.
- MIT engineering & business student teams support PHW with R&D, monitoring & evaluation and other studies

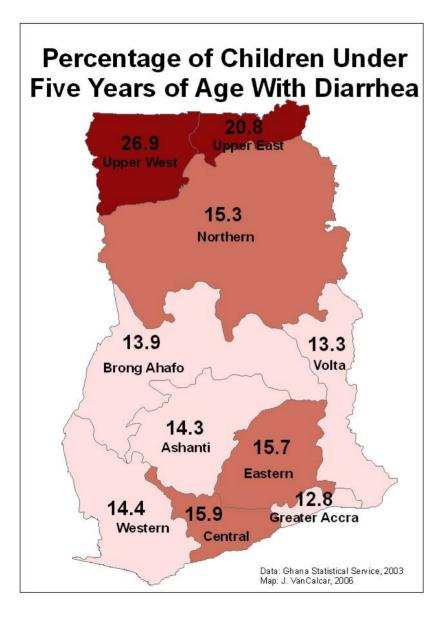


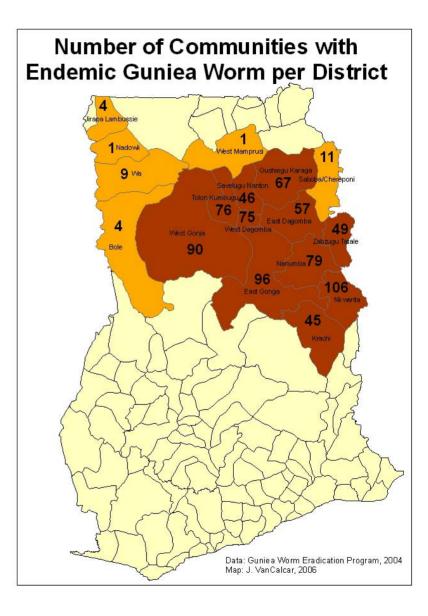
Since 2005, Pure Home Water has provided safe drinking water to low income communities in Ghana.





Courtesy Jenny VanCalcar. Used with permission.





Courtesy Jenny VanCalcar. Used with permission.

Ghana is one of the sole remaining guinea worm endemic countries



Woman from Yesapi, Central Gonja, with bandage covering guinea worm worm and method of extraction

Image from Wikimedia Commons, http://commons.wikimedia.org

Year 1

Pure Home Water Products in Ghana

1 Safe Drinking Water Storage

- Modified "safe storage" clay pots
- Plastic "safe storage" containers

2 Filters


- Ceramic filters
 - (i). Ceramic Pot Filters ("Kosim")
 - (ii) Michael Commeh's ceramic candle filter
 - (iii) Indian imported candle filter
- Biosand Filters

3 Disinfection

- Household Chlorination ("Safe Water System")
- Solar Disinfection (SODIS)

Year 2 - Ceramic Pot Filter & Safe Storage





Since 2006, we have focused on disseminating the ceramic Kosim filter.

Why did we choose a ceramic pot filter?

• Extremely high turbidity, even in dry season, in the widely used surface water supplies



Why did we choose a ceramic pot filter?

 Culturally compatible – rural water in Ghana is universally stored in large clay vessels







BEFORE Kosim Filter filled with dugout water



Kosim Filter Water Quality Results Rural (traditional) Households

Table 1. Traditional Communities					
Water Quality Test		Source Water	Filtered Water	Percent Removal (paired samples)	
Membrane Filtration	Average <i>E. Coli</i> CFU/100mL	690	2.5	99.7%	
	Average Total Coliform CFU/100mL	23,000	170	99.4%	
3M Petrifilm (25 samples)	Average <i>E. Coli</i> CFU/100mL	330	0	100%	
	Average Total Coliform CFU/100mL	5700	180	94%	
Hydrogen Sulfide Bacteria	Positive for H2S Bacteria	97% (30/31)	13% (2/16)	- 87% (13/15)*	
Presence/Absence	Negative for H2S Bacteria	3.2% (1/31)	88% (14/16)		
Turbidity	Average NTUs	190 (33 samples)	11 (19 samples)	92%	

*Percentage of samples that tested positive in the source water and negative in the filtered water.

Kosim Filter Water Quality Results Urban Households

Table 2. Modern Communities					
Water Quality Test		Source Water	Filtered Water	Percent Removal (paired samples)	
Marshana Filtratian	Average <i>E. Coli</i> CFU/100mL	1.4	0.21	85%	
Membrane Filtration	Average Total Coliform CFU/100mL	1500	150	90%	
3M Petrifilm (7 samples)	Average <i>E. Coli</i> CFU/100mL	0	0	n/a	
	Average Total Coliform CFU/100mL	440	57	78%	
Hydrogen Sulfide Bacteria	Positive for H2S Bacteria	29% (2/7)	0% (0/7)	4.000/ (4/4)*	
Presence/Absence	Negative for H2S Bacteria	71% (5/7)	100% (7/7)	100% (1/1)*	
Turbidity	Average NTUs	4.5 (7 samples)	1.4 (7 samples)	68%	

*Percentage of samples that tested positive in the source water and negative in the filtered water.

Health Impact of Kosim Ceramic Filter

- Urban (modern) households with filters have <u>88% less risk</u> of having diarrheal illness compared to households without filters (Peletz 2006)
- Rural (traditional) households with filters have <u>69% less risk</u> of having diarrheal illness compared to households without filters (Johnson 2007)

Pure Home Water New Strategy 2007

Main Goal: Demand Generation based on lower price / segmented market



- URBAN OUTREACH
 - HOSPITALS AND
 SCHOOLS
- RURAL OUTREACH

Urban Outreach

 Provide retailers with filters and educational /promotional materials at no cost upfront

PHW Cost (US\$)	Retailer Price (US\$)	Customer Price (US\$)
13.70	10	12 (Cash)
13.70	10	13 (Credit)

- -Train retailers in filter use and maintenance
- 10 active retailers/salespeople out of 17 trained
- Money is collected as filters are sold
- -Future --- PHW-run retail outlet in 2007 (?)

Hospital Outreach

- Meet with District Health Director and other officials
- Presentation for nurses and other caregivers at hospital
- Free filters for inpatient use



- Nurse volunteer
 responsible for
 - Maintaining PHW products in hospital
 - Answering patient questions about HWTS
 - Selling of filters
 - Collecting and transmitting user feedback

School Outreach

- Meet with GES and GWP to determine target schools
- Presentation for teachers
- Free filters for classroom use (1/class or 1/40 students)



- Teacher volunteer responsible for
 - Overseeing maintenance of PHW products in school
 - Answering student and parent questions about HWTS and PHW educational materials placed in classrooms
 - Collecting and transmitting user feedback

Rural Outreach

- Meet with partner NGOs to target communities
- Free filters for opinion leaders
- Presentation for community
- Community liaison will
 - Organize community product presentations
 - Answer in-field questions
 - Facilitate distribution
 - Monitor use and transmit user feedback
 - Attend bi-monthly liaison meeting with PHW



PHW Cost	Liaison	Customer
\$13.70	\$5	\$6 (Cash/Credit)

Rural Outreach: Training

- Community liaison training
 - Held every 6 weeks
 - Conducted in local language; presenters evaluated by peers
 - Information traded and new goals assigned, materials distributed



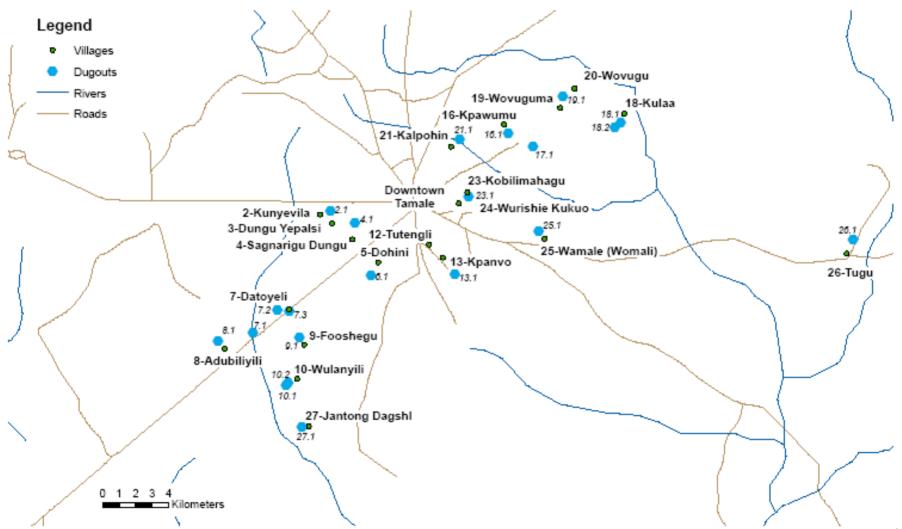
2007 Summary

We aim to:

- -Reach hospitals, schools, religious centers and opinion leaders
- -Train **community liaisons**, **educators**, **nurses**, and **retailers** to educate communities and customers about HWTS
- -Establish a **system of distribution** that responds quickly and cost-effectively to demand

Distribution Type	Distributor Cost	Customer Price
HOSPITAL	\$10	\$12
RURAL	\$5	\$6
URBAN	\$10	\$12

Villages with unimproved water supplies (dugouts) which have household ceramic filters in Tamale District



Estimated # People Reached Years 1 & 2 (June '05 to July'07)

	# People/HH	# People
Urban/Retail	6	5,797
Rural	12	8,508
Free – Schools & Clinics	40	4,600
International	9	1,080
TOTAL		19,984

So... how do we scale up to reach millions of people?



PHW's 5-Year Expansion Program



PHW's Expansion Program 2008 – 2013 (100,000 filters to 1 million people)

	%	Est. # HouseHolds	# People
Urban	20%	20,000	200,000
Rural	75%	75,000	750,000
Free hospitals, schools)	5%	5,000	50,000
Total		100,000	1,000,000

Pure Home Water's Challenges



Ceramic Breakage in Transport





Breakage in Use



Awareness and Training




Awareness of Educational Materials

A lesson in pictures:

Water drunk straight from the dugout leads to guinea worm and the hospital.

Water drunk from the filter leads to school and happy family

% of people aware of educational / promotional messages



Local Capacity to Sell Filters



Demand Generation – through awareness & training, social marketing & networking



Transportation & Fuel Costs





Behavior Change

Proper Cleaning & Maintenance



HOW TO USE YOUR FILTER

1) Before using the new filter.



A) Fill the filter receptacle halfway with water and.

B) Add 10 drops of chlorine bleach or 16 drops of iodine to this water. C) Let it sit for 30 minutes.

D) Use this water to rinse the receptacle, clay filter, lid and faucet and your hands. If chlorine or iodine is not available fill the receptacle halfway with boiled water and when it cools pour this water over the lid. faucet and filter. Discard all the water.

Only chlorinated, boiled, or water treated with iodine will kill bacteria in the receptacle









2) Place the clay filter in the plastic receptacle immediately.

3) Fill the filter several times and discard the filtered water. This will remove the taste of the clay. the filter.

enough.

water is cloudy, use a filter element to fillitoften prefilter the water that it does not fall into faster.

5) Your filter will flow piece of cloth over the faster when it is full, so each time. Tie a string Prefiltering will help around the cloth so your filter to flow

HOW TO CLEAN YOUR FILTER AND RECEPTACLE



1) FILTER CLEANING You do not need to clean your filter more than once a month unless it starts to filter too slowly.


When this happens, carefully remove the filter. Leave the receptacle at least half full of filtered water. Place the filter on a cloth that has been washed in chlorinated or boiled water.



CLEANING THE RECEPTACLE The filter receptacle should be cleaned each month. Follow the directions above beginning with "1-A" for cleaning your receptacle.

The clay filter will usually last a vear before it becomes too clogged to provide enough water. At this time it should be replaced. If cleaning still restores the flow, it does not need to be replaced. To replace your filter contact

Gender Roles



Effect of Commercial Sales vs. Free Emergency Distribution in Neighboring Regions



Limited Resources Capacity

• Currently PHW has 3 full time and 2 part time staff.



Big Plans for 2007-2008

- Increase retail operations and extend our schools, hospitals and rural community outreach,
- Potentially establish a ceramic filter manufacturing facility in the Northern Region,
- Set up a laboratory capable of performing advanced microbiological and other water quality testing
- Continue capacity-building in a range of areas (management, accounting, operations, social marketing, and vehicle maintenance),
- Acquire a vehicle capable of transporting filters for outreach and sales,
- Open our own retail shop in Tamale (proposed),
- Engage key Ghanaian partner organizations to shape a national strategy for unified ceramic filter dissemination (common branding, shared promotional materials, unified pricing), and
- Continue to expand and share our GIS mapping of water sources in Northern Ghana with government agencies and fellow NGOs.


We are weighing whether to build our own Factory. Reasons:

- Offer Kosim filter at much lower price so PHW can break-even
- Eliminate 12+ hour transport from South to North, with issues of breakage, fuel and vehicle costs
- Control quality of product
- Field laboratory to focus on research and development for product improvement
 - Breakage
 - Role of colloidal silver
 - Improved bacterial removal
 - Virus removal

Filter Manufacturer - Peter Tamakloe of Ceramica Tamakloe



Ceramica Tamakloe, Accra, Ghana



References

- Johnson, Sophie. 2007. "Health and Water Quality Monitoring of Pure Home Water's Ceramic Filter Dissemination in the Northern Region of Ghana." Masters of Engineering Thesis. MIT Department of Civil and Environmental Engineering. Cambridge, Ma. June, 2007. <u>http://web.mit.edu/watsan/std_thesis_ghana.htm</u>
- Peletz. Rachel. 2006. "Cross-Sectional Epidemiological Study on Water and Sanitation Practices in the Northern Region, Ghana.". Master of Engineering Thesis. Massachusetts Institute of Technology, Civil and Environmental Engineering Department. Cambridge, Massachusetts. June. 2006. <u>http://web.mit.edu/watsan/std_thesis_ghana.htm</u>

For More Info:

http://web.mit.edu/watsan/meng_ ghana.html



MIT OpenCourseWare http://ocw.mit.edu

EC.715 D-Lab: Disseminating Innovations for the Common Good Spring 2007

For information about citing these materials or our Terms of Use, visit: http://ocw.mit.edu/terms.