Urbanizing China

A reflective dialogue

11.S945, MW9:30-11:00 Professor: Jinhua Zhao, TA: Liyan Xu

Photograph removed due to copyright restrictions.

Source: Jin, Justin. "Slide Show: A Chinese Push for Urbanization," New York Times, June 15, 2013.

Chongqing, one of the fastest-growing and biggest cities on earth, with a population of 29 million. The old buildings under the high-rises are destined for demolition in the near future. Justin Jin for The New York Times Photograph removed due to copyright restrictions. Source: Jin, Justin. "Slide Show: A Chinese Push for Urbanization," New York Times, June 15, 2013.

Visitors from the countryside amid a giant project under construction in Chongqing. In southwestern China, away from the coast, it is the engine of China's inland economic development. Justin Jin for The New York Timeş Photograph removed due to copyright restrictions. Source: Jin, Justin. "Slide Show: A Chinese Push for Urbanization," *New York Times*, June 15, 2013.

Minxin Jiayuan is a flagship low-income housing project in Chongqing. Vast sums of money will be needed to pay for schooling, health care and retirement programs for the now landless farmers. Justin Jin for The New York Times Photograph removed due to copyright restrictions.

Source: Jin, Justin. "Slide Show: A Chinese Push for Urbanization," New York Times, June 15, 2013.

Li Rui, 60, scavenged his former village for building materials in Liaocheng. Mr. Li was a farmer until three years ago, when the local government razed his village for an urban development zone. Justin Jin for The New York Times Photograph removed due to copyright restrictions. Source: Jin, Justin. "Slide Show: A Chinese Push for Urbanization," New York Times, June 15, 2013.

A rural migrant in a garment factory on the outskirts of Chongqing. Skeptics say the government's headlong rush to urbanize is driven by a vision of modernity that has failed elsewhere. Justin Jin for The New York Times



Why do we care about China?

China vs. US

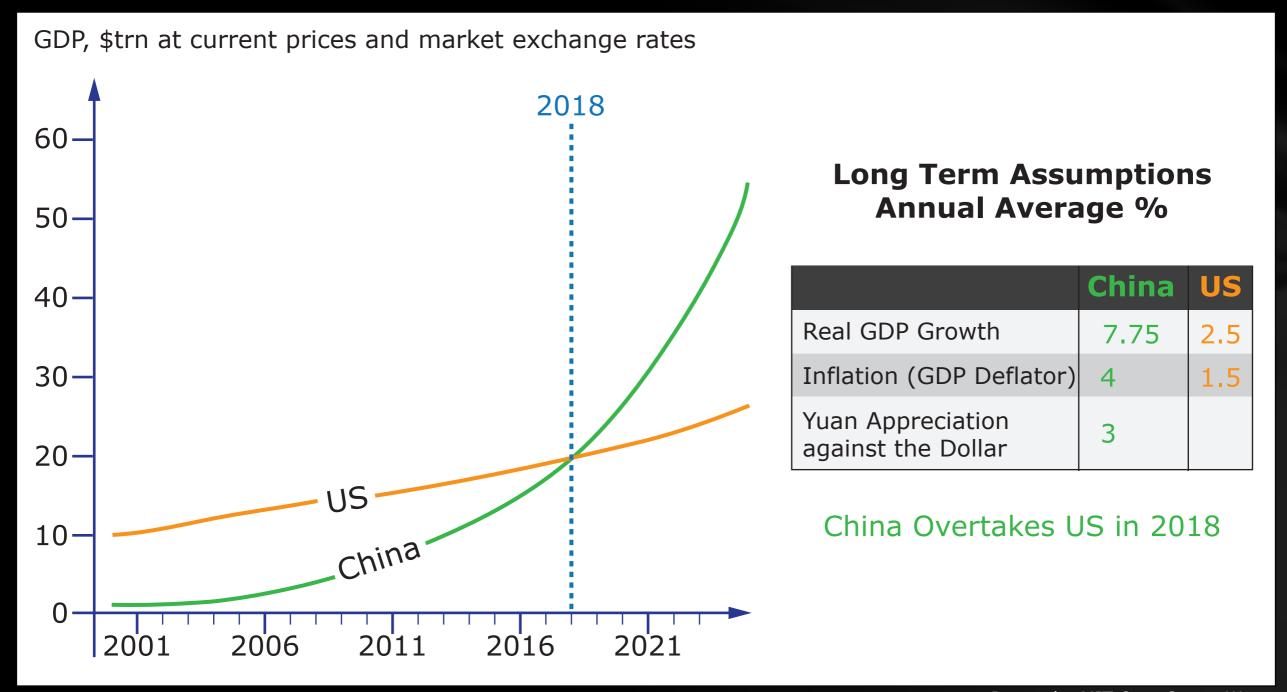
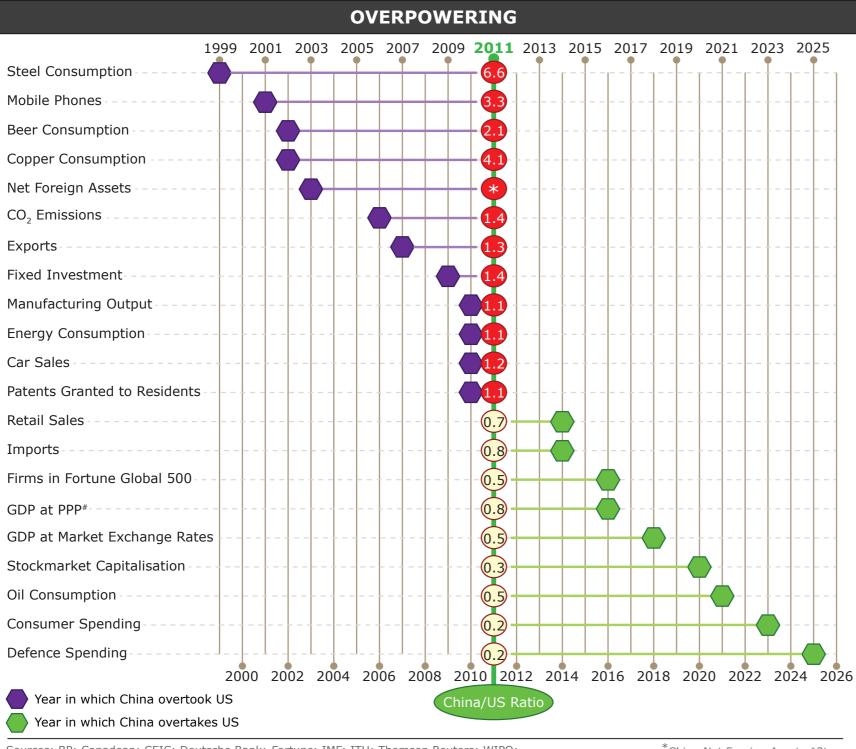


Image by MIT OpenCourseWare. Source: "Daily Chart: The Dating Game," The Economist, Dec. 27, 2011, online edition.



Sources: BP; Canadean; CEIC; Deutsche Bank; *Fortune*; IMF; ITU; Thomson Reuters; WIPO; World Bank; World Federation of Exchanges; World Steel Association; The Economist Estimates.

*China Net Foreign Assets \$2trn; US Net Foreign Debt \$2.5trn #Purchasing-Power Parity China vs. US Measured by 21 different indicators: manufacturing output, exports and fixed investment.

Image by MIT OpenCourseWare. Source: "Daily Chart: The Dating Game," *The Economist*, Dec. 27, 2011, online edition.

Map showing U.S. and China superimposed and map of population densities removed due to copyright restrictions.

http://afe.easia.columbia.edu/china/geog/maps.htm

Map showing U.S. and China superimposed and map of population densities removed due to copyright restrictions.

http://afe.easia.columbia.edu/china/geog/maps.htm



Courtesy of NASA Earth Observatory/NOAA NGDC. Satellite image is in the public domain.

http://www.nasa.gov/mission_pages/NPP/news/earth-at-night.html#.UicfGGSgm3U



Courtesy of NASA Earth Observatory/NOAA NGDC. Satellite image is in the public domain.

http://www.nasa.gov/mission_pages/NPP/news/earth-at-night.html#.UicfGGSgm3U

GHG Emissions from Transport 2000-2050

Map removed due to copyright restrictions.

Per Capita GHG Emissions from Transport 2000-2050 (t CO₂/cap/a)

Map removed due to copyright restrictions.

Policy Transfers

- Singapore \rightarrow Shanghai
 - Car industry
 - City state vs. city in a region
- Shanghai → Beijing?
 - Bidding vs. lottery
 - Control use vs. control ownership
- China → West?
 - Local context vs. generic human nature

Borrowing from the west

Experimenting within

Exporting knowledge?

Poor People vs. Poor Country?

1.3 Billion Poor People in Middle Income Countries

As a researcher...

A dynamic system vs. a static system

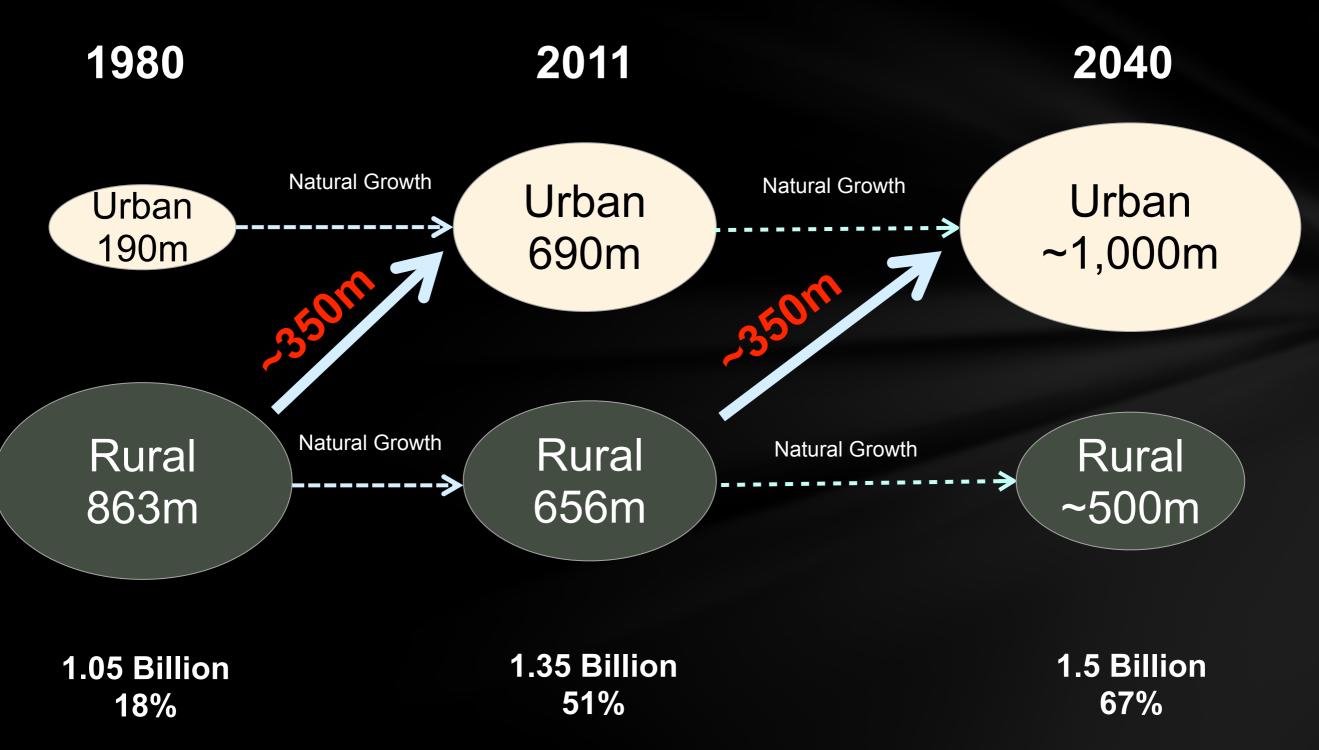
Why do we care about China?

- Intellectual curiosity
- Altruism
- Interconnected world (abstract / tangible)
- Exporter of knowledge?
 - Technology implementation
 - Policy transfer
 - New phenomena and new experience

Excerpt and issue cover removed due to copyright restrictions. Source: "The Paradox of Prosperity," The Economist, Jan. 28, 2012.

Immense Rapid Out of Sync

Urbanization Rate in China



Source: United Nations, Department of Economic and Social Affairs, Population Division: *World Urbanization Prospects, the 2009 Revision*. New York 2010

Rebuild all American cities in 30 years

- infrastructure
- services
- institutions
- •

1990

Shanghai

2010



© sources unknown. All rights reserved. This content is excluded from our Creative Commons license. For more information, see http://ocw.mit.edu/help/faq-fair-use/.

Photograph of bicyclists in Beijing streets removed due to copyright restrictions.



Beijing 2010

Photograph courtesy of ding_zhou on Flickr.

Photograph of smog-clouded sky removed due to copyright restrictions.

Immense Rapid Out of Sync

Class I: Multiple Interpretations Urbanization Out of Sync



Multiple Interpretations

Built environment

Administration

Economy

Welfare

Lifestyle

Political

Cultural

Multiple Interpretations

"Noosphere"

Sphere of Human Thoughts both at the top and at the bottom

Multiple Interpretations Spatiality **De-spatialization** Other interpretations? migrants going back to hometown



Tensions

Tensions

People vs. land

Economy vs. environment

Financing vs. urban form

Locals vs. migrants

Tensions

Examples from the syllabus



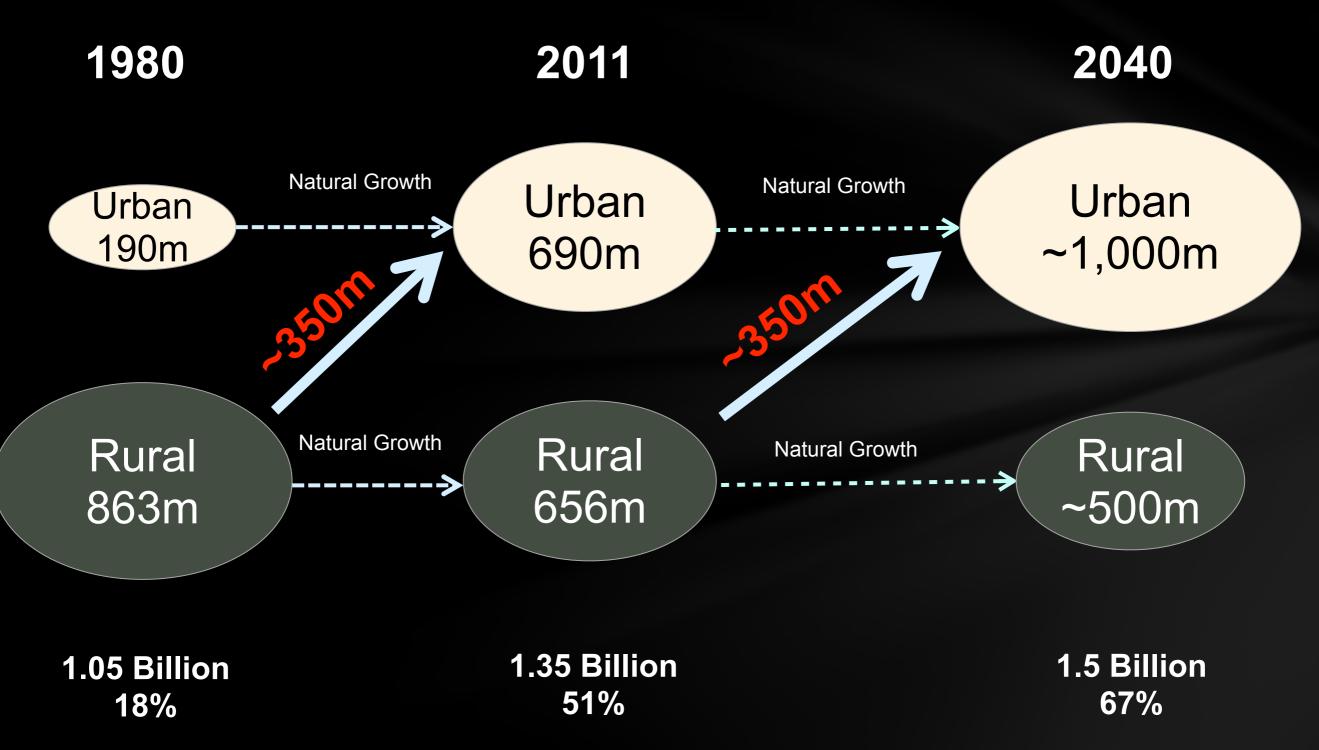
Next 30 years vs. past 30 years

Percentage of urbanized population in 2009

World map removed due to copyright restrictions. Refer to: \hd. ##YgU"i b"cf[#i bdX#k i d#

Source: United Nations, Department of Economic and Social Affairs, Population Division: *World Urbanization Prospects, the 2009 Revision*. New York 2010

Urbanization Rate in China



Source: United Nations, Department of Economic and Social Affairs, Population Division: *World Urbanization Prospects, the 2009 Revision*. New York 2010



Next 30 years vs. past 30 years

- changing nature of the challenges
- responses in urban governance

China's transition

Status quo

- Quantity
- Production
- Infrastructure centered
- Large scale
- Competitive
- Top down

Direction / Ideal

- Quality
- Consumption
- People centered
- Small scale
- Cooperative
- Participation



Is China an Outlier?

Didn't NYC grow as fast in late 19th century?

Chinese Going to Town

Urbanization

Population living in urban areas, % of total

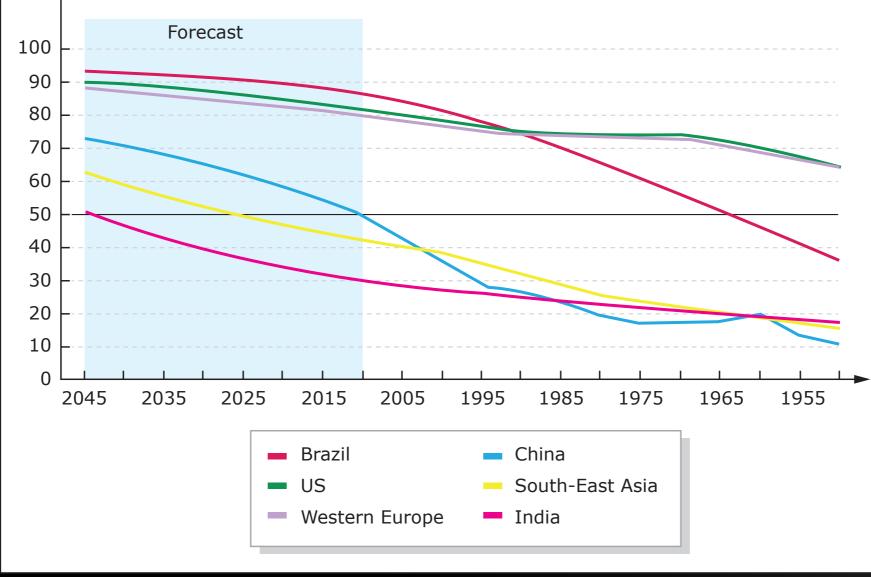


Image by MIT OpenCourseWare. Source: "Daily Chart: Going to Town," The Economist, Jan. 18, 2012, online edition.

Urban vs. Region Beijing Smog **Real Estate Development** Land Reform Urban Finance Energy Efficiency Housing market Affordable housing Urban Agglomeration Topics Cultural Heritage Car Love Affair Infrastructure **Spatial Equity** High Speed Rail **Big Data** Aging Society Migrant workers Governance **Urban Form**

Connections

CNY 2 trillion high speed rail ... urban agglomeration ... spatial structure transformation ... real estate development ... urban and regional relationship ... governance

Beijing Smog	Urban vs. Region			
Land Reform	Real Estat	te Development		
Housing market		Energy Efficiency		
Urban Agglomeration	Affordable housing			
Cultural Heritage	Discussion 6			
Infrastruct		Car Love Affair		
High Speed Rail				
Aging Society				
Migrant workers Urban Form				



What difference does rapid urbanization make?

E.g. we need to discuss affordable housing with or without rapid urbanization?

Exacerbate, change the nature, provide opportunity, no difference?

Cases and Connections

1	Preface	 Urbanization Out of Sync Is China an Outliner? Fundamentals: Hukou and Migration
2	Land & Money	 Land Use and Public Finance Institutions Quota Market in Chongqing: De-spatialize Land Transfer Brownfield in Beijing: How Cities Recycle Industrial Land? Public Finance Innovations in Nanchang Real Estate Development Process
3	Hardware	 Managing Car Ownership Urban Infrastructure Dispersion of Urban Agglomeration through High Speed Rail Costs of Air Pollution: Human Health Damage Progress in Energy Efficiency: Technology, Policy and Market Financing Urban Access: Transportation, Urban Form and Land Grabbing Untangling Complex Urban Issues through Emerging Big Data
4	Software	 Drifting and getting stuck: Migrants in Chinese cities Urbanization vs. Citizenization: Migrants in Wangjingxi Market Spatial Justice in Affordable Housing Design in Ningbo Preserving Beijing's Spatial Tradition in Rapid Urban Development Aging Society: Offering Care to the Elderly in the Confucius Society

• Forging Greater Xi'an: New Regional Strategies



MIT as a Big Kindergarten Mitchel Resnick

NPR's On Point with Tom Ashbrook

Future of Newspaper Jeff Bezos buying Washington Post

A Reflective Dialogue

Programming of a Class

- Jinhua **Opens** the topic (10 min)
- Guests present the **Case** (15 min)
- **Dialogue** (30 min): Jinhua challenges the guests and students participate in the debates
- Guests **reflect** on the discussion (10 min)
- Jinhua **concludes** (5 min)
- Students write in-class **idea** notes (10 min, details below)

On the idea notes

- In class; email or paper
- What does the talk **inspire** you to think? Either as a practitioner, a researcher, or a citizen
- How does this particular talk **connect** to other topics?
- Any **personal** experience related to the discussion today?
- Did the dialogue today change any of your prior notions about China? How so?
- What if you were the **presenter** today? Anything you would do differently?
- On data, method and **research design**: anything you've learned?
- Ideas for your team project?

Liyan and I will synthesize and report back!

Speakers

15 guests from MIT, Tufts, Harvard, Columbia, Stanford, Tongji and Tsinghua

Jinhua: critical commentator that provides a coherent story line and 2~3 generic logic.

Students' Role

Options of class registration	l 2 Credits	6 Credits	Listener
Class participation 40% = 27% (in class idea notes) + 13% (discussion)	Yes	Yes	Yes
Literature synthesis 20%	Yes	Yes	
Team project 40%a)Idea: not gradedb)Proposal: 10%c)Draft report: 10%d)Final report: 20%	Yes		

Listeners are welcome on one condition: to attend at least 70% of the classes and submit in-class idea notes.

Literature Synthesis

- Holes in the structure
 - Education
 - Law and rule of law
 - Property right



Literature Synthesis

- Pairing of students
- Flip sides of the same issue

Full of contradictions

- E.g. Environment
 - Biggest renewable energy
 - Biggest polluter

China Hype and China Bashing

- GDP: 9.5% per year for 30 years
- Urbanize 370m people without slum
- Raise hundreds of millions of people from poor
- Million miles of road, billions of square feet of housing

- Biggest CO₂ emitter
- Severe pollutions
- Political reform
- Inequality
 - urban rural; east west; within city
 - from one extreme to another extreme

Team project

- Student Pairs
- Project idea and ppt (not graded)
- Project proposal and ppt (10%)
- Project draft report and ppt (10%)
- Project final report (20%)

Team project deliverables

Project Proposal	Project Report (Draft and Final)
Project Title Highlights Abstract (250 words) Key words 1. Introduction 1. Context / Significance 2. Objectives / Research questions 2. Literature Review 3. Methodology 1. Data 2. Models / theories / methods 4. Expected results 5. Expected impact and policy implications 6. References	Project Title Highlights Abstract (250 words) Key words 1. Introduction 1. Context / Significance 2. Objectives / Research questions 2. Literature Review 3. Methodology 1. Data 2. Models / theories / methods 4. Analysis results and interpretation 5. Discussion 1. Summary of research findings 2. Impact and Policy Implications 3. Limitation and future research 6. References

Please use mendeley or zotero for references. Follow the APA style. I'll provide two examples papers for you to learn about the formatting.

60

Team project

Both draft and final reports are COMPLETE documentation of your projects.

- Draft: the best you can do **before** my comments
- Final: the best you can do **after** my comments

Recommended Books

- Weiping Wu and Piper Gaubatz (2013) The Chinese Cities
- Fulong Wu, Jiang Xu, and Anthony (2007) Urban development in post-reform China: state, market, and space
- Thomas Campanella (2011) The Concrete Dragon: China's Urban Revolution and What It Means For The World
- John R. Logan (2008) Urban China in Transition
- John Friedmann (2006) China's Urban Transition

Logistics

- MW 9:30-11:00;
- Videotaping of all classes

Next class

Is China an Outlier? China's Urbanization in the Historical and International Contexts

Liyan Xu

Readings: Chen, M., Liu, W., & Tao, X. (2013). Evolution and assessment on China's urbanization 1960–2010: Under-urbanization or over-urbanization? Habitat International, 38(0)

In Class Idea Notes

• Please write ...

Concluding Remarks I

- Design of the course
 - Top-down and bottom up
 - Cases vs. theories
 - Content and format
 - Findings and research methods
 - Students, Guest, Liyan and Jinhua

Concluding Remarks II

- Urbanizing China vs. China's Urbanization
- Urbanizing China as a Conscious Action

Concluding Remarks III

- Typical pitfalls
 - Attribute everything to urbanization
 - Over generalize

Complex Contradictory Constantly-changing

Urbanizing China

A reflective dialogue

11.S945, MW9:30-11:00 Professor: Jinhua Zhao, TA: Liyan Xu

MIT OpenCourseWare http://ocw.mit.edu

11.S945 Urbanizing China: A Reflective Dialogue Fall 2013

For information about citing these materials or our Terms of Use, visit: http://ocw.mit.edu/terms.