Basics of Analysis with Antineutrinos From Heat Producing Elements -K, U, Th in the Earth

IAP 2010, January 5 - 22

Earth, Atmospheric & Planetary Sciences Massachusetts Institute of Technology Session 3: January 20, 2010, 10 AM to Noon Instructor Or. Ila Pillalamarri Course 12.091 Special Topics in Earth Sciences

Course Objectives

- 1) Relevance to antineutrino analysis of global concentration determination of radiogenic heat producing elements (HPE) by terrestrial heat flow studies and Bulk Silicate Earth (BSE) models, and unconventional models of the Earth's core.
- 2) Basic radiation characteristics of heat producing elements (HPE):
 Alpha, beta, gamma, neutrino and antineutrino radiations, Basics of radiation detection concepts,
 Special focus:
 Antineutrino radiation detection,
 Antineutrino radiation detection with directional sensitivity.

Course Objectives Continued

3) Relevance of existing large antineutrino detectors for probing the HPE in Earth's deep interior:

Characteristics, research and contributions of the two existing antineutrino detectors – Sudbury Neutrino Observatory (SNO), Canada and Kamioka Liquid Scintillator Antineutrino Detector (KamLAND), Japan.

- 4) Proposed antineutrino detectors for probing the HPE in Earth's deep interior with directional sensitivity. Tomography of the whole Earth for the localization of the HPE in the deep interior of the Earth. Need for mobile antineutrino detectors for tomography.
- 5) Considerations for dedicated antineutrino detectors to probe the Earth's deep interior for the determination of concentrations of heat producing elements.

Course Schedule January 5 – 22, 2010

Jan 05: Room 54-312

Relevance to antineutrino analysis of global concentration determination of radiogenic heat producing elements (HPE) by terrestrial heat flow studies and Bulk Silicate Earth (BSE) models, and unconventional models of the Earth's core.

Jan 19: Room 54-312

Basic radiation characteristics of heat producing elements (HPE): Alpha, beta, gamma, neutrino and antineutrino radiations, ⁴⁰K decay characteristics, U and Th decay series Basics of radiation detection concepts, Special focus: Antineutrino radiation detection,

Antineutrino radiation detection with directional sensitivity.

Course Schedule

January 5 - 22, 2010

Jan 20: Room 54-312

Relevance of existing large antineutrino detectors for probing the HPE in Earth's deep interior:

Characteristics, research and contributions of the two existing antineutrino detectors – Sudbury Neutrino Observatory (SNO), Canada and Kamioka Liquid Scintillator Antineutrino Detector (KamLAND), Ja pan.

Jan 21: Room 54-312

Proposed antineutrino detectors for probing the HPE in Earth's deep interior with directional sensitivity. Tomography of the whole Earth for the localization of the HPE in the deep interior of the Earth. Need for mobile antineutrino detectors for tomography.

Visit to Earth Atmospheric & Planetary Sciences – Radiometric/Neutron Activation Analysis Laboratory (NW13-263).

Jan 22: Room 54-312

Considerations for dedicated antineutrino detectors to probe the Earth's deep interior for the determination of concentrations of heat producing elements.

Conclusions.

Student Presentations.

Course Schedule January 5 – 22, 2010

Jan 20: Room 54-312

Relevance of existing large antineutrino detectors for probing the HPE in Earth's deep interior:

Characteristic features of the two existing antineutrino detectors – Sudbury Neutrino Observatory (SNO), Canada and Kamioka Liquid Scintillator Antineutrino Detector (KamLAND), Japan.

Jan 21: Room 54-312

Proposed antineutrino detectors for probing the HPE in Earth's deep interior with directional sensitivity. Tomography of the whole Earth for the localization of the HPE in the deep interior of the Earth. Need for mobile antineutrino detectors for tomography.

Visit to Earth Atmospheric & Planetary Sciences – Radiometric/Neutron Activation Analysis Laboratory (NW13-263)

Jan 22: Room 54-312

Conclusions: Considerations for dedicated antineutrino detectors to probe the Earth's deep interior for the determination of concentrations of heat producing elements

Student Presentations


Details of course work

The course work involves the following:

1.	Class attendance and participation	25%
2.	Reading assignments	25%
3.	Homework assignments	15%
4.	Student report	15%
5.	Student presentation	15%


Required percentage to pass this course is 95%.

Course Overview



- Basics of
 - Analysis with
 - Antineutrinos from
 - Heat Producing Elements K, U, Th
 In the Earth

Session Objectives



Relevance of existing large antineutrino detectors for probing the HPE in Earth's deep interior: Characteristic features of the two existing antineutrino detectors – Kamioka Liquid Scintillator Antineutrino Detector (KamLAND), Japan.

Sudbury Neutrino Observatory (SNO), Canada.

Antineutrino Detection As Probing Tool

Well established fact is that the heat produced in the interior of the Earth from alpha-, betaradioactivity may be measurable by detecting antineutrinos from the beta decays. Essentially, all the antineutrinos reach the surface of the Earth, without attenuation of the emitted intensity unlike alpha, beta and gamma rays, so that the whole Earth can be sampled. Ref. Eder (1966) and Marx (1960, 1969)

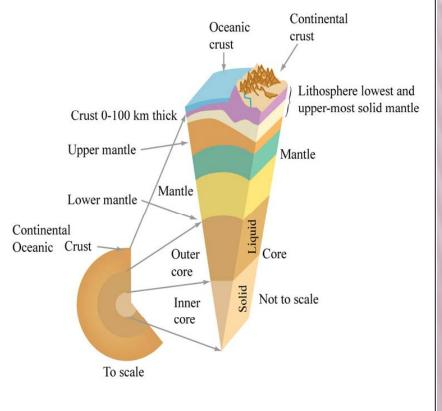
Antineutrino Detection As Probing Tool

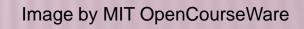
U and Th abundances and their distributions in the entire Earth are not known, except for a thin layer near the surface where direct sampling is possible.

Well known Bulk Silicate Earth (BSE) model and geochemical arguments distribute U and Th masses mainly between the continental crust and the lower Mantle. and thus the geoneutrino flux is expected to vary with geographical position of the observational point, decreasing from continental to oceanic sites. Ref. R. Raghavan et al 1998.

Antineutrino signal – Earth's Shells

- Antineutrino signal from Crust.
- Antineutrino signal from Mantle.
- Antineutrino signal from Core.
- They are of interest separately.
- They are not measured so far by direct methods.





Antineutrino Detectors @ Continents & Oceans

- x Two massive liquid scintillation detectors are built -
- **x 1**. Borexino on continental crust
 - 2. KamLAND on oceanic crust.
- * These two sites in particular, one being on a continental crust and the other at the interface to an oceanic crust, are expected to bring unanticipated perspectives for probing the distribution of U-Th in the Earth's crust.
- * There have been proposals that detectors stationed at appropriate geographical sites can separate the crust and mantle contributions, thereby to confirm or discard predictions of the Earth's model.
- × Earlier proposals -

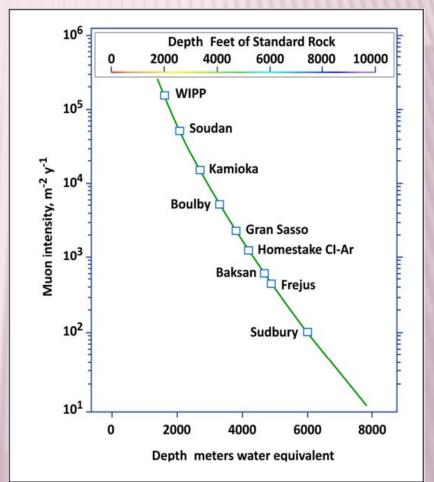
Ref. Rothschild et al, Raghavan et al, Fiorentini et al, Domogatsky et al

Antineutrino Detection As Probing Tool

- For the methods proposed towards this goal in the last 30 years [Ref. Avilez, Krauss, Kobayashi and Fukao, Domogatsky], the most practical is the inverse beta-decay reaction on the protons in a liquid scintillator.
- The measured antineutrino flux yields the abundance of K, U, Th (HPE) in the whole Earth.

Cosmic ray Intensity reduction with depth

- Antineutrino detectors are usually operated underground in order to reduce the cosmic –ray background interference.
- The figure shows the reduction in cosmic-ray intensity with depth from the surface of the Earth.
- For example the cosmic background at Gran Sasso at a depth of about 5000' is a factor of 10 less than at Kamioka located at about 3500' deep below the surface.



Existing Antineutrino Detectors & Some Proposed Antineutrino Detectors

Project Name		Location
KamLAND	Existing	Kamioka, Japan
SNO	Existing	Sudbury, Canada
BOREXINO	Existing	Italy
SNO+	Proposed	Sudbury, Canada
DOANO	Proposed	Hanohano, Pacific Ocean
EARTH	Proposed	
LENA	Proposed	
GRAFG	Proposed	USA

Next proceeding to



 Existing antineutrino detector
 KamLAND Kamioka mine, Hida, Japan
 This was built for studying properties of antineutrinos produced bypower reactors from fission of U.

KamLAND Antineutrino Detector

KamLAND stands for Kamioka Liquid-scintillator Anti-Neutrino Detector http://www.awa.tohoku.ac.jp/KamLAND/

KamLAND Antineutrino Detector Location

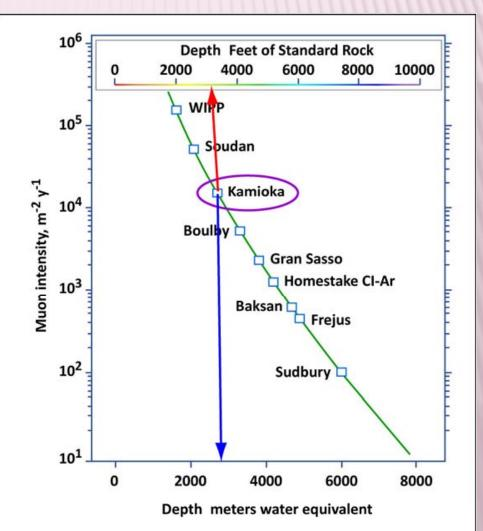
KamLAND is located in the Kamioka mine, 1,000 m below the summit of Mt. Ikenoyama, Gifu prefecture, Hida, Japan. GPS: 36° 25[′] 35.562" N, 137⁰ 18[′] 43.495" E. Reference:

http://www.awa.tohoku.ac.jp/KamLAND/

http://www.awa.tohoku.ac.jp/KamLAND/kamland_03a-e.html

Cosmic ray Intensity reduction with depth KamLAND Detector Location

Located in Kamioka mine, under the mountain. Altitude of is 358 m, Rock overburden 2,700 meter-waterequivalent mountain rock under Mt. Ikenoyama (1368 m), About 1000 m below summit



http://www.awa.tohoku.ac.jp/KamLAND/News/English/intl-conference/data/Pro-inoue/NOW2004proc.pdf

KamLAND Antineutrino Detector Details

Liquid Scintillator 1000 tonnes Mainly consists of only C and H Fiducial volume 408 tonnes Detector medium container plastic balloon

Surrounded by Photo Multiplier Tubes (PMT)

17-inch PMT 132520-inch554Efficiency 68.7%

Yields light on ionization (8000 photons / MeV) <u>http://kamland.stanford.edu/Pictures/Pictures.html</u> <u>http://kamland.lbl.gov/Pictures/</u> **KamLAND Antineutrino Detector Schematic**

http://kamland.stanford.edu/Pictures/Pictures.html http://kamland.lbl.gov/Pictures/

KamLAND Antineutrino Detector Details

- x KamLAND consists of an 18 m diameter stainless steel spherical vessel
- 1879 photomultiplier tubes are mounted on the inner surface of the vessel.
- Inside the sphere is a 13 m diameter nylon balloon filled with liquid scintillator.
- * The scintillator consists of 1,000 tons of mineral oil, benzene and fluorescent chemicals.

KamLAND Antineutrino Detector Details

The KamLAND Liquid Scintillator consists of

80 v% of normal-Dodecane

+ 20 v% of Pseudocumene

+ 1.52 g/liter of PPO (2,5-Diphenyloxazole)

where, v% stands for % in volume.

PPO is a flour widely used in large scale liquid scintillators.

Figure_f or molecular structure of these chemicals

Reference:

Suekane, F, T. Iwamoto, H. Ogawa,

An Overview of the KamLAND 1-kiloton Liquid Scintillator http://arxiv.org/ftp/physics/papers/0404/0404071.pdf

Antineutrino Detection by Inverse Beta Decay Reaction

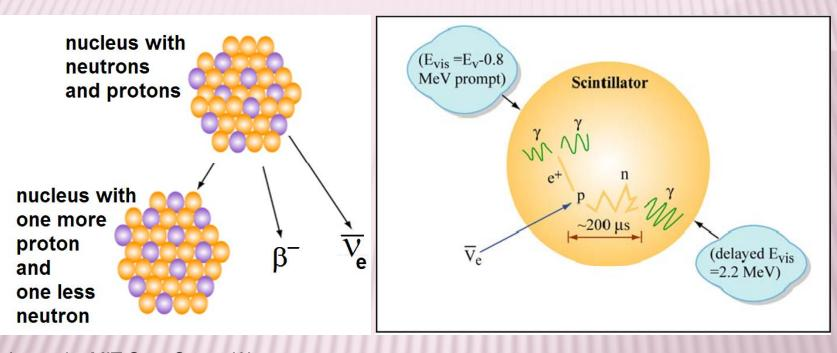


Image by MIT OpenCourseWare

Figure. Antineutrino detection by inverse beta decay reaction

• E_v > 1.8 MeV

• Information of direction of the incident antineutrino will be lost in the detection process by scintillation reaction mechanism.

Detecting AntiNeutrinos

- **×** Inverse beta reaction: $\overline{v}_e + p \rightarrow e^+ + n$
- Delayed coincidence signal
 + neutron capture: 2.2 MeV γ, t = 0.2 ms
- ***** Reaction threshold: **1.8** MeV
- Natural isotopes with Q_β > 1.8 MeV + ²¹⁴Bi, ²³⁴Pa (U chain) + ²²⁸Ac, ²¹²Bi (Th chain)

KamLAND Antineutrino Detector Earth's Antineutrino Studies


References:

Experimental investigation of geologically produced antineutrinos with KamLAND KamLAND Collaboration, Nature 436, 499-503 (28 July 2005) | doi:10.1038 http://www.nature.com/nature/journal/v436/n7050/abs/nature03980.html

KamLAND Antineutrino Detector Relevance to Analysis of HPE in the Earth

- KamLAND is the first to determine the antineutrinos from the Earth's HPE
- KamLAND does not have directional sensitivity of the incident antineutrinos arising from the HPE, at the site of interaction in the detector medium. This information will be lost due to inverse beta decay interaction.
- Proximity to about 180 nuclear reactors leads to lower sensitivity to the analysis of HPE in the Earth.
- It is not dedicated to the Analysis of HPE in the Earth. It is designed for neutrino oscillations experiments.
- Its analysis is model dependent. It does not provide independent determination of HPE for the global radioactivity of the Earth.
- **x** It is not mobile. It does not have tomographic capability.

Next proceeding to



 Existing antineutrino detector –
 Sudbury Neutrino Observatory SNO, Sudbury, Canada
 Built for Solar neutrino studies Has directional sensitivity This is a Cherenkov detector Not a scintillation detector unlike KamLAND.

SNO Location: 46° 28' 30" N, 81° 12" 04" W in the INCO, Ltd International Nickel Company of Canada Creighton Mine , Sudbury, ON, Canada

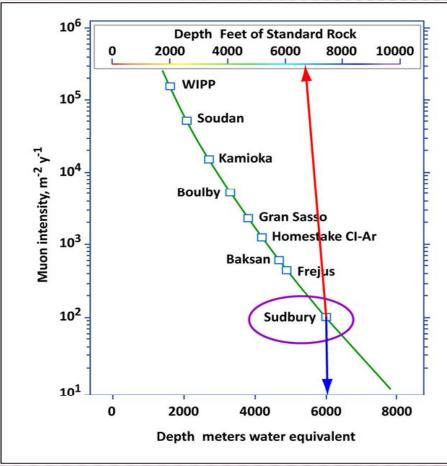


Cosmic ray Intensity reduction with depth SNO Detector Location

Location Depth 2092 m or 6800'

Over burden meter water equivalent ~ 6010

Ref. The Sudbury Neutrino Observatory, The SNO Collaboration, Nuclear Instruments and Methods in Physics Research A449 (2000) pp. 172-207.



http://arxiv.org/PS_cache/nucl-ex/pdf/9910/9910016v2.pdf

http://www.sno.phy.queensu.ca/sno/papers/nim_paper_99.pdf

SNO Detector Details

SNO detector was a heavy-water Cherenkov detector designed to detect neutrinos produced by fusion reactions in the sun. SNO Location: 46° 28' 30" N, 81° 12" 04" W in the INCO, Ltd **International Nickel Company of Canada** Creighton Mine, Sudbury, ON, Canada Location Depth 2092 m or 6800' Over burden meter water equivalent ~ 6010 mwe Detector medium 1000 tonnes D₂0 **Detector medium holder 12 m diameter Acrylic Vessel** Geodesic support structure 18 m diameter; PMTs 9600 (~60% photocathode coverage) Inner shielding H₂O 1700 tonnes Outer shielding H₂O 5300 tonnes **Urylon liner radon seal Ref.: The Sudbury Neutrino Observatory The SNO Collaboration** Nuclear Instruments and Methods in Physics Research A449 (2000) pp. 172-207 http://arxiv.org/PS_cache/nucl-ex/pdf/9910/9910016v2.pdf http://www.sno.phy.queensu.ca/sno/papers/nim_paper_99.pdf


SNO Detector Details

Image of SNO detector http://www.sno.phy.queensu.ca/sno/images/publicity_photos/index.html

For images of the SNO antineutrino detector components, visit the SNO image gallery http://www.sno.phy.queensu.ca/sno/images/

SNO Detector Support Structure

SNO Detector during construction SNO3.jpg Photo courtesy of SNO http://www.sno.phy.queensu.ca/sno/images/publicity_photos/index.html



SNO Event Display

See the computerized reconstructed event display at http://www.hep.utexas.edu/sno/ *Sudbury Neutrino Observatory (SNO) Research Group, University of Texas at Austin High Energy Physics Lab

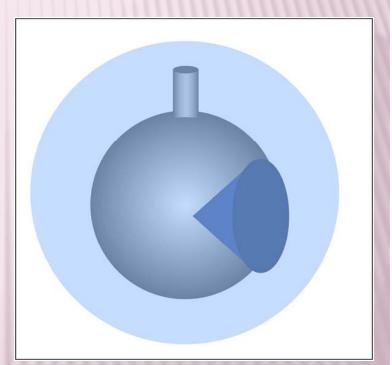


Figure. Pictorial concept of generation of a cerenkov radiation signal in conical form (shown in dark blue color), Figure by MIT OpenCourseWare

SNO Event Display

http://www.sno.phy.queensu.ca/sno/events/xsnoed.html

- XSNOED (X-windows SNO Event Display) is a graphical display tool written for SNO by Phil Harvey of Queen's University. It is used by SNO collaborators to display live events in real time or stored events from file.
- In one of the three types of reactions for neutrinos in the SNO detector, a neutrino scatters off of an electron in the heavy water, and the energized electron produces a tiny light flash in the form of a (Cherenkov) cone of photons which reach about 60 to 150 of SNO's 10,000 light sensors, arranged on the surface of a sphere outside the heavy_w ater.
- The sensor signals are analyzed to give the neutrino's direction of travel, and precise point and time for the interaction

Detecting AntiNeutrinos with SNO

× Inverse beta reaction:

 $v_e + d \rightarrow e^+ + n + n - 4.03$ MeV.

× Coincidence signal

The distinctive signature of a positron in coincidence with two neutrons allows SNO to detect antineutrinos with very low background.

By means of (n, n)-coincidence detections, SNO has sensitivity to antineutrinos with energies above the reaction threshold of 4.03 MeV.

× Reaction threshold: 4.03 MeV.

SNO Detector Antineutrino Studies

Reference: Electron antineutrino search at the Sudbury Neutrino Observatory, SNO Collaboration, Physical Review D, 2004, vol. 70, 093014, pp. 1-8. http://arxiv.org/PS_cache/hep-ex/pdf/0407/0407029v1.pdf

SNO+

SNO+ is a proposed follow-up experiment to SNO. By replacing the heavy water in SNO with liquid scintillator, the SNO+ detector would be sensitive to lower energy antineutrinos generated in the Earth

http://snoplus.phy.queensu.ca/about.html http://snoplus.phy.queensu.ca/images.html

Session 3 Summary

- In this session, features of the existing well established antineutrino detector, KamLAND of Japan and neutrino detector, SNO of Canada are reviewed.
- The major differences between KamLAND and SNO are:
- 1) Difference between the detection media for inverse beta-decay reaction
- For SNO, inverse beta-decay reaction takes place between incident antineutrinos and the target deuterons. Because, the threshold energy of the detector is 4 MeV for this reaction, the antineutrinos originating in the radioactive decay of the K, U, Th (HPE) of the Earth are not detectable with high sensitivity like KamLAND.
- For KamLAND, inverse beta-decay reaction takes place between the incident antineutrinos and the target protons. Because, the threshold energy of the detector is 2 MeV for this reaction, the antineutrinos originating from the K of the Earth are not detectable, but those from U and Th are detectable.


Session 3 Summary continued

2) Difference in the detection methodology :

- SNO Used Cherenkov radiation detection methodology for solar neutrino detection. This methodlogy retains the directional information of the incident radiation. The SNO detector detected the_{di} rection of the "Sun" by this methodology to discriminate neutrinos coming from all other directions.
- KamLAND optimized for the neutrino oscillation studies using the fission reactor antineutrinos; the signal from reactor antineutrinos is major source of background interference to the signal from antineutrinos from the HPE of the Earth, when used for this purpose.

Therefore the data from these existing large antineutrino detectors is relevant for probing the HPE in the Earth's interior. This is only a first step, because the se detectors wer not built bult for HPE studies. We need dedicated detectors optimized for studying the HPE concentrations in the interior of the Earth all the way to the core.

Session Overview



- Antineutrino analysis for concentration determination of the Heat Producing Elements (HPE) in the entire Earth, is for the purpose of determining the global radioactivity.
- This session provides features of the existing antineutrino detector s.
 - They are not dedicated to the concentration determination of HPE.

Session 3: Student Assignments January 20, 2010

1.

Read:

Short history of concept of Earth as antineutrino source (1960 – 2004), radiogenic heat sources inside the Earth <u>G. Domogatsky</u>, <u>V. Kopeikin</u>, <u>L. Mikaelyan</u>, <u>V. Sinev</u>, 2004 <u>http://arxiv.org/PS_cache/hep-ph/pdf/0409/0409069v2.pdf</u> Write: Summarize your understanding in at least one page.

Session 3: Student Assignments January 20, 2010

2.

Read:

KamLAND reference article or web site.

SNO reference article or web site.

Write:

What is your understanding of the major differences between the two detectors for antineutrino analysis of K, U, Th in the Earth. Write at least one page.

- Avilez, C., G. Marx, B. Fuentes, Earth as a source of antineutrinos, Physical Review D, 1981, 23, 1116 – 1117.
- Boardman, R. J. (1992), The detection of Cerenkov radiation from neutrino interactions, <u>http://www.sno.phy.queensu.ca/boardman_phd.pdf</u>
- Domogatsky, G., V. Kopeikin, L. Mikaelyan, V. Sinev, Can Radiogenic Heat Sources Inside the Earth be located by their Antineutrino incoming Directions? <u>http://arxiv.org/PS_cache/hep-ph/pdf/0409/0409069v2.pdf</u> 12 Nov 2004.

- × Domogatsky,G.V., V. I. Kopeikin, L. A. Mikaelyan and
 - V. V. Sinev,

Baksan: Neutrino geophysics at Baksan: On searches for antineutrinos and radiogenic-heat sources in the interior of the Earth,

Physics of Atomic Nuclei, January 2006 Vol. 69, No. 1,, 43-50.

x Eder, G.,

Terrestrial Geoneutrinos, Nuclear Physics, 1966, vol. 78, pp. 657-662.

 Fiorentini, G., M. Lissia, and F. Mantovani, Geo-neutrinos and Earth's interior, <u>http://arxiv.org/PS_cache/arxiv/pdf/0707/0707.3203v2.pdf</u> 18 Aug 2007.

x KamLAND Collaboration,

Experimental investigation of geologically produced antineutrinos with KamLAND Nature, 28 July 2005, 436, p. 499-503 | doi:10.1038 http://www.nature.com/nature/journal/v436/n7050/abs/nature03980.html

Kobayashi, M., Fukao, Y., The Earth as an antineutrino star, Geophysical Research Letters, April 1991, vol. 18, no.4, p. 633-636.

 Krauss, L. M., S.L. Glashow, D.N. Schramm, Antineutrino astronomy and geophysics, Nature, 1984, 310, p. 191–198.

 Raghavan, R., S. Schoenert, S. Enomoto, J. Shirai, F. Suekane, A. Suzuki,

Measuring the Global Radioactivity in the Earth by Multidetector Antineutrino Spectroscopy Physical Review Letters 19 January 1998, vol. 80, no. 3, pp. 635-638.

* Rothschild, C. G., M.C. Chen, F.P. Calaprice, Antineutrino geophysics with liquid scintillator detectors, Geophysical Research Letters, April 1, 1998, Vol.25, No. 7 pp. 1083-1086.

http://arxiv.org/PS_cache/nucl-ex/pdf/9710/9710001v2.pdf

 Suekane, F, T. Iwamoto, H. Ogawa, An Overview of the KamLAND 1-kiloton Liquid Scintillator <u>http://arxiv.org/ftp/physics/papers/0404/0404071.pdf</u>

- SNO Collaboration, The Sudbury Neutrino Observatory, Nuclear Instruments and Methods in Physics Research A 2000, 449, pp. 172-207 <u>http://arxiv.org/PS_cache/nucl-ex/pdf/9910/9910016v2.pdf</u> <u>http://www.sno.phy.queensu.ca/sno/papers/nim_paper_99.pdf</u>
- SNO Collaboration , Electron antineutrino search at the Sudbury Neutrino Observatory, Physical Review D, 2004, vol. 70, 093014, pp. 1-8. <u>http://arxiv.org/PS_cache/hep-ex/pdf/0407/0407029v1.pdf</u>

× BOREXINO at LNGS, Italy

http://www.nu.to.infn.it/exp/all/borexino

Deep Ocean Anti-Neutrino Observatory neutrino.pd.infn.it/conference2007/Talks/Learned.ppt www.phys.hawaii.edu/~sdye/hanohano.htm http://arxiv.org/PS_cache/arxiv/pdf/0810/0810.4975v1.pdf

EarTH Earth AntineutRino TomograpHy (EARTH) www.phys.hawaii.edu/~jelena/post/hnsc/deMeijer_Hawaii-conf-2005.ppt

× GRAFG

Geoneutrino Radiometric Analysis For Geosciences [GRAFG]

http://www.lbl.gov/nsd/homestake/PDFs/dedc/july2008/DUSEL_Project_Update _Jun30_2008_GRAFG-ILA.pdf http://neutrino.lbl.gov/~dusel/HomestakeWorkshopApril200 8/BioGeoEng/IIa_Geoneutrino.ppt

× LENA

Low Energy Neutrino Astronomy detector http://arxiv.org/PS_cache/hep-

ph/pdf/0610/0610048v1.pdf

4 October 2006.

Acknowledgements

The support for offering this course during IAP 2010, and publication on the MIT OpenCourseWare by
Massachusetts Institute of Technology, Cambridge, MA, USA
The NORM Group Organization, Cambridge, USA and Guelph, Canada is acknowledged.



12.091 Basics of Analysis with Antineutrinos from Heat Producing Elements – K, U, Th in the Earth January (IAP) 2010

For information about citing these materials or our Terms of Use, visit: http://ocw.mit.edu/terms.