MIT OpenCourseWare <u>http://ocw.mit.edu</u>

15.023J / 12.848J / ESD.128J Global Climate Change: Economics, Science, and Policy Spring 2008

For information about citing these materials or our Terms of Use, visit: http://ocw.mit.edu/terms.

Today in Context

Topics to date:

- Climate Science
- Politics and Institutions
- Economics
 - Emissions Projections
 - Mitigation Costs
 - Benefits
 - Policy Analysis (Certainty)

Today Policy Instrument Choice

Regulatory Instrument Design

- Given a desired reduction in GHG emissions, how do you design the regulation?
- What are the differences between alternative designs?
- On what basis should the approach be chosen?
 - Environmental effectiveness
 - Cost-effectiveness
 - Distributional equity
 - Performance under uncertainty
 - Political feasibility

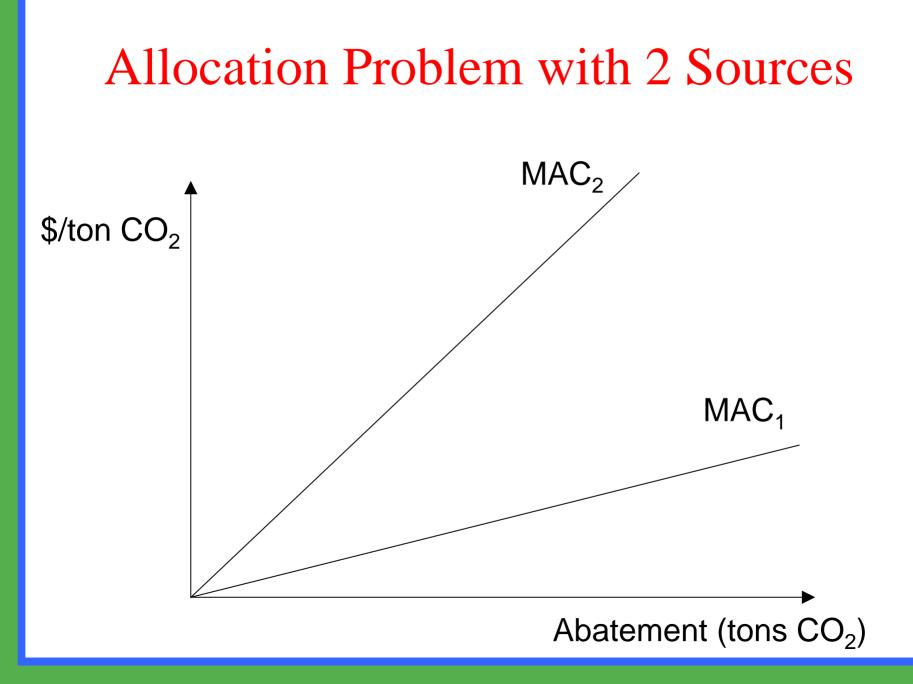
Alternative Instrument Types

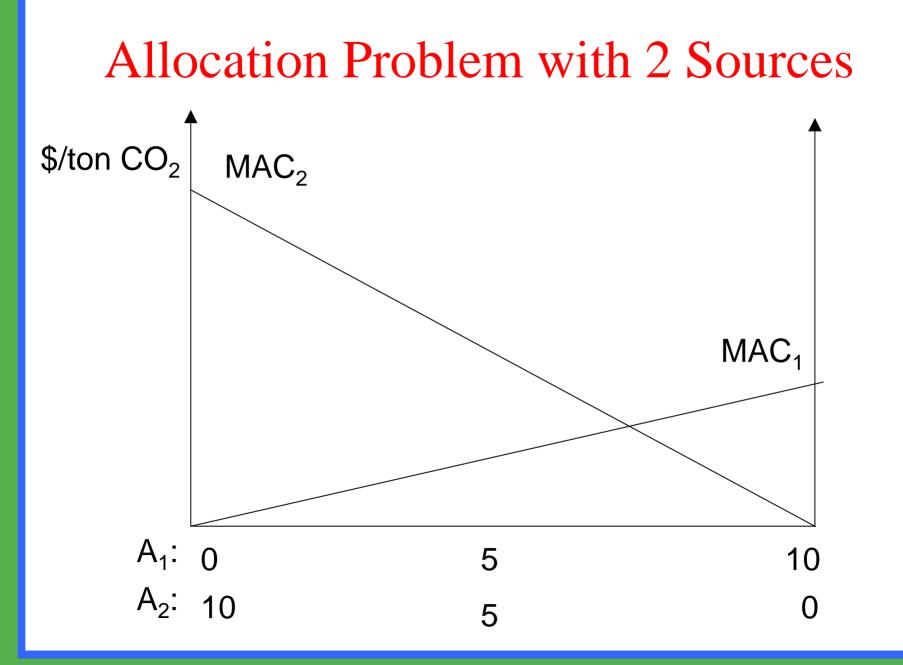
• "Command-and-Control"

- Technology standards
- Performance
- "Market-Based"
 - Cap-and-trade system
 - Emissions fee (e.g., carbon tax)
- R&D Based
 - Tax credits/subsidies
 - Direct R&D Spending

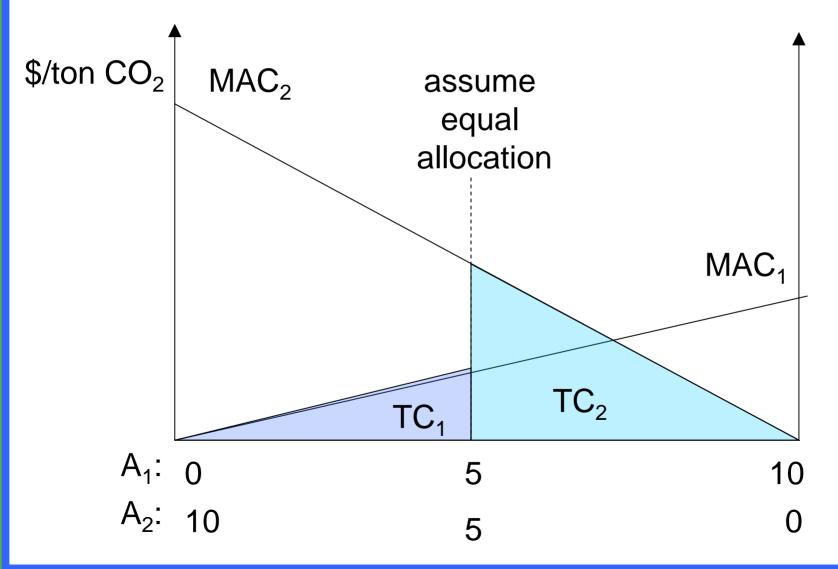
CAC vs. MB

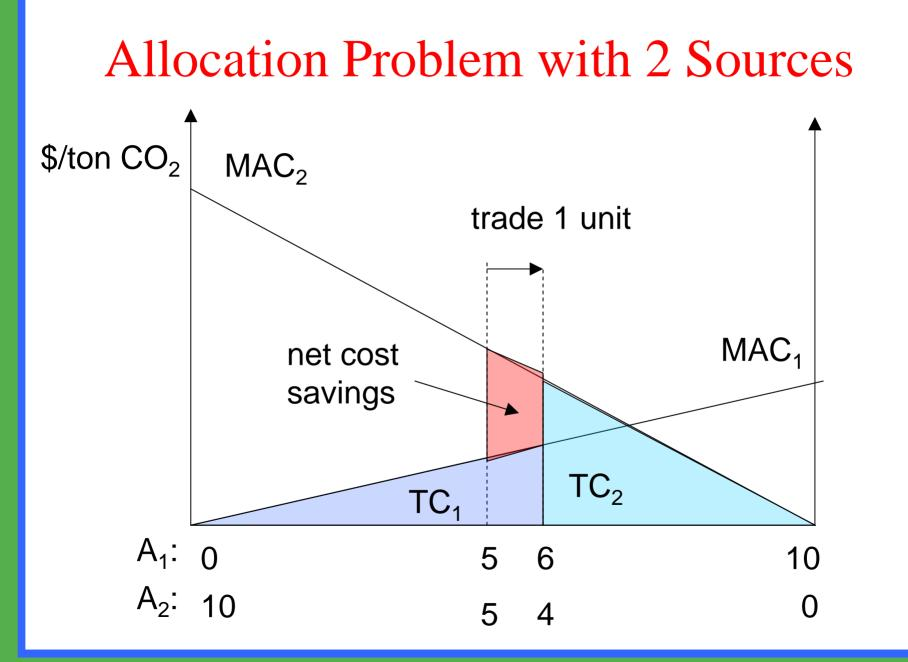
- Command-and-Control
 - Administrative Ease
 - Regulatory "certainty" (?)
- Market-Based
 - Cost-effective -> Why?
 - Equalizes Marginal Costs

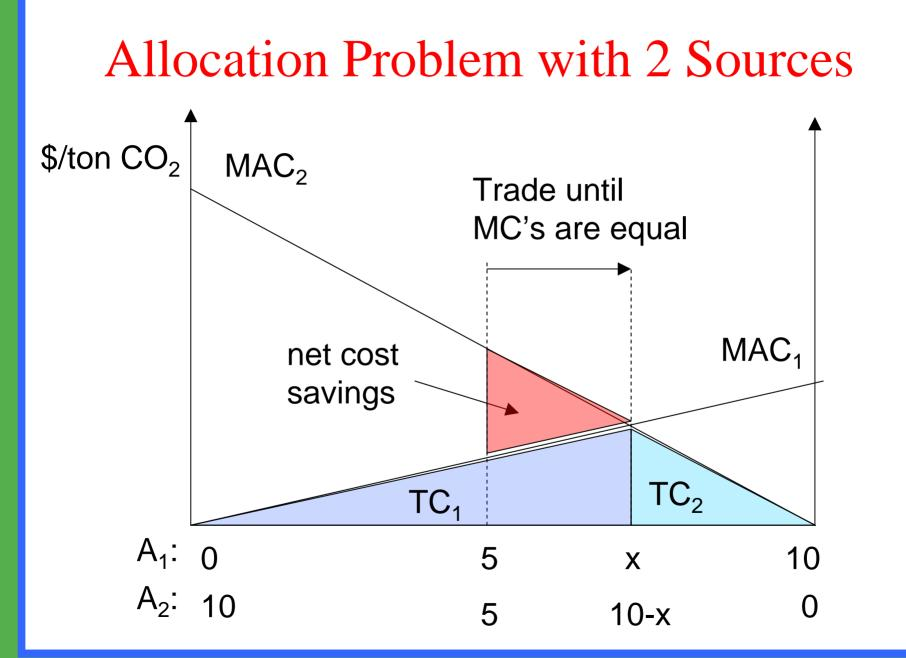




Allocation Problem with 2 Sources







Cost-effectiveness

- Cannot do better than equal marginal costs
- Same analysis holds for
 - Different firms
 - Different industries
 - Different countries

Examples of Emissions Trading

• US experience

- Phasedown of leaded gasoline in 1980s
- CFCs/Montreal Protocol
- CAAA 1990 SO₂ permit trading
- RECLAIM in S. CA (SO₂ and NO_x)
- NO_x emissions under Ozone Transport Commission (OTC)
- International experience
 - EU Emissions Trading Scheme
 - Kyoto Protocol

Tax vs. Cap-&-Trade

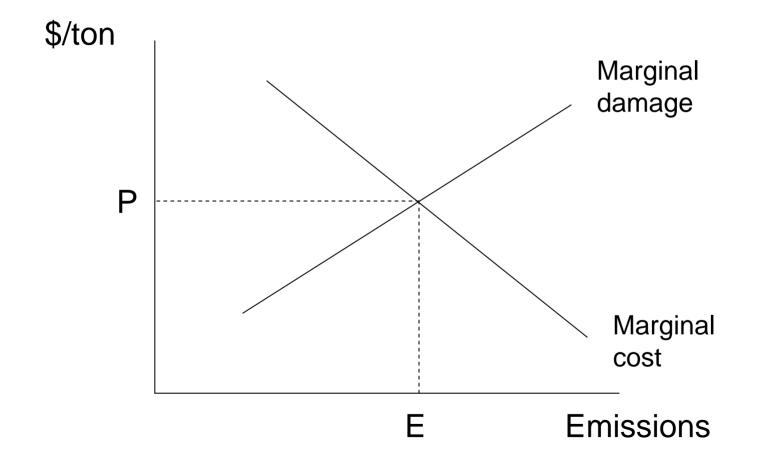
- Pros for tax?
 - _
- Pros for cap-and-trade?

 - ____

Tax vs. Cap-&-Trade

- Pros for tax?
 - No price volatility
 - Revenue allows for "double-dividend"
 - Can address distributional effects (consumers)
 - Uncertainty argument (flat marginal benefits)
- Pros for cap-&-trade?
 - Emissions certainty
 - Can raise revenues through auctioning
 - Can address distributional effects (producers)
 - Political feasibility in U.S.

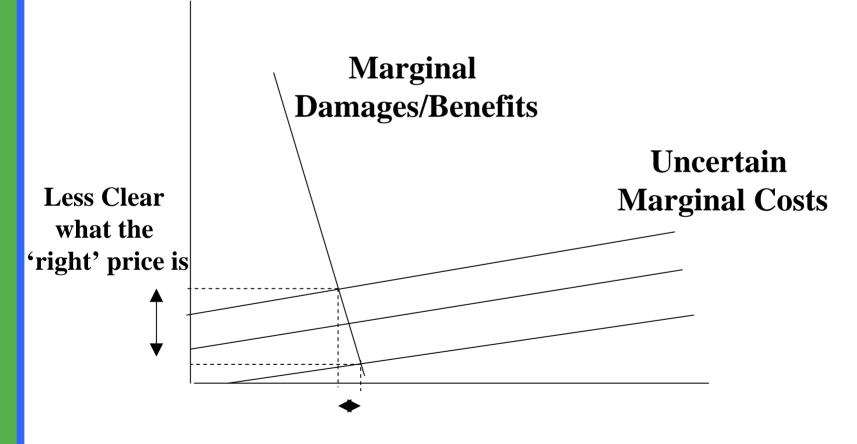
Efficient Abatement Under Certainty



Weitzman (1974)

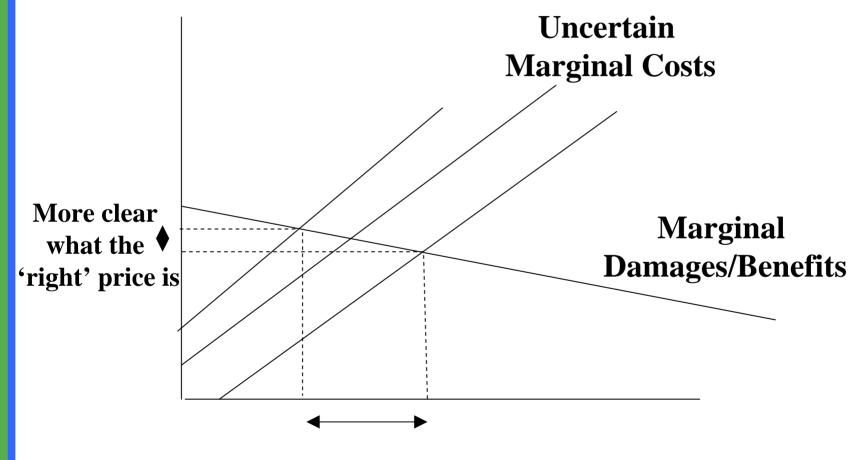
- When uncertain, which should we use?
- Answer: Look at the *relative slopes* of marginal costs and marginal damages
- If Marginal damages relatively STEEP, use QUANTITY instrument
- If marginal damages are relatively FLAT, use PRICE instrument

Steep MD: Price Uncertainty Bigger



More clear what you should reduce

Flat MD: Quant. Uncertainty Bigger



Less clear how much you should reduce

Dilemma for the U.S.

- Marginal Climate Change Damages are FLAT
 - (in emissions, the relevant var. for policy)
- Given uncertainty, should use CARBON TAX
- BUT...
- U.S. is "allergic" to taxes
- We like tradable permits (worked for SO₂)

Modifications to Cap & Trade

• Safety Valve

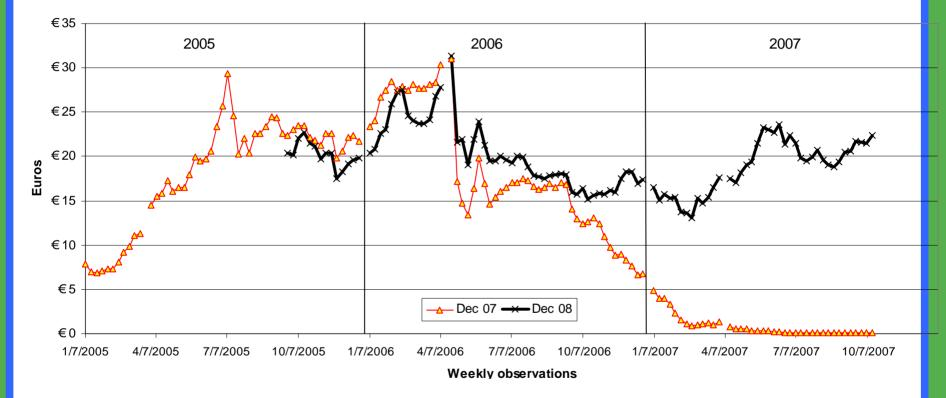
• Emissions Intensity Target

• Banking and Borrowing

Issues in Cap-&-Trade Design

- Coverage
 - Sectors
 - Gases
- Stringency of the target, and path
- Method of allowance allocation
- Banking and borrowing
- Point of regulation
- Safety valve
- Revenue use
- International linkage
 - Trade in goods
 - Trade in allowances

ETS Price History



Issues in Allowance Allocation

- Why does it matter?
- Auction vs. distribute for free
- Who should get permits if given away?
 - Economics
 - Politics
- Revenue recycling and "double dividend"
- Special issues of regulated utilities

Analysis of Current US Bills

- Simplified versions to span the range

 Emissions 2012-2050 for "core" examples
 Safety valve version (not handed out)
- Handling of actions abroad
 - Europe, Japan, Canada, Aus & NZ decline gradually from Kyoto period to 50% below 1990 by 2050
 - All others begin in 2025, to 2015 level by 2030, hold 2000 level 2035-2050
- Ignore command-&-control features

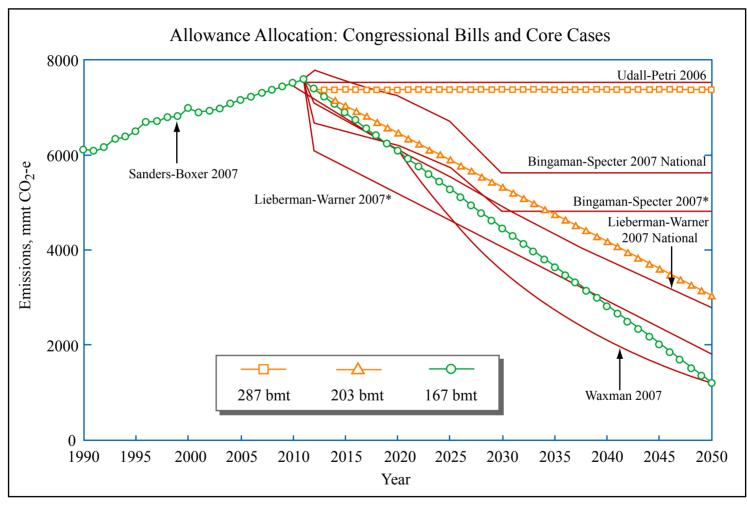
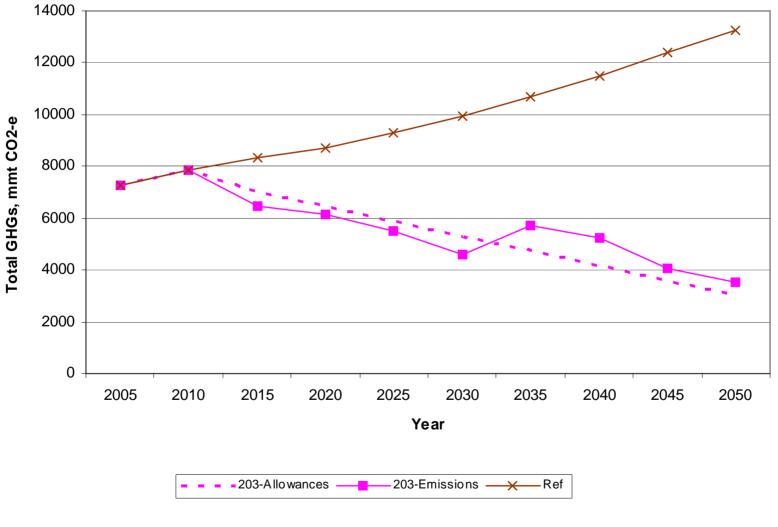



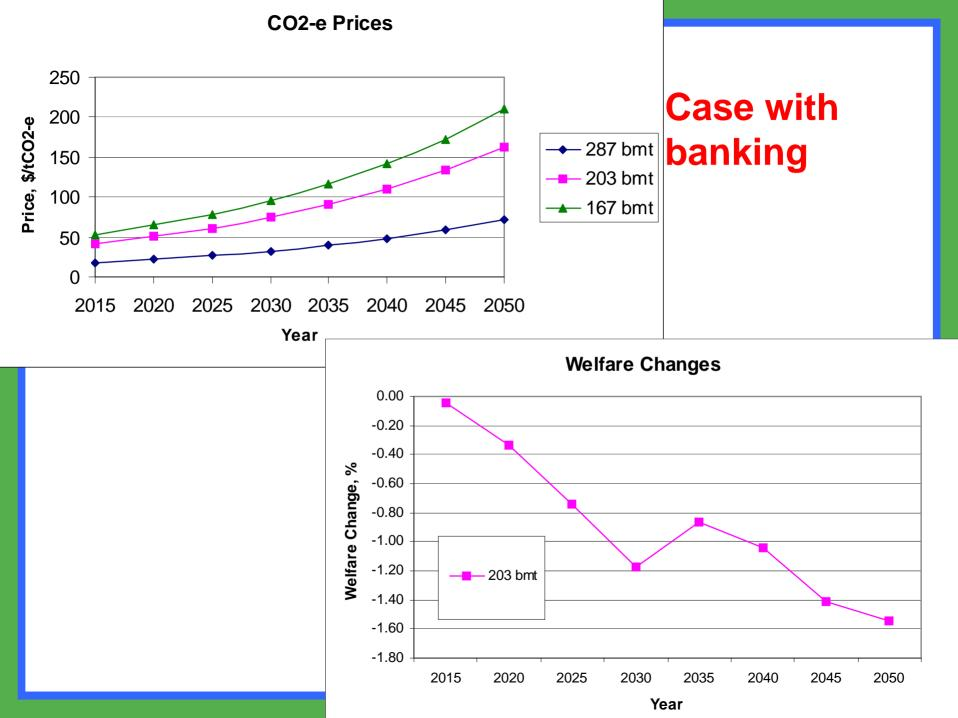
Figure by MIT OpenCourseWare.

GHG Emissions and Allowance Allocation

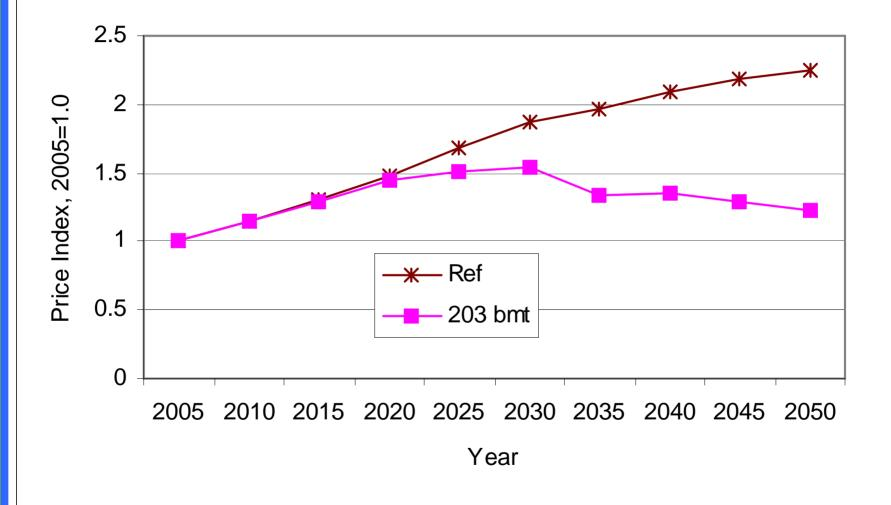


ETS Price History

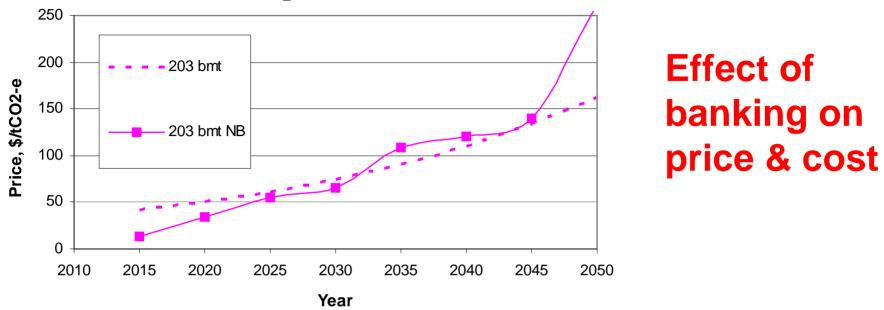


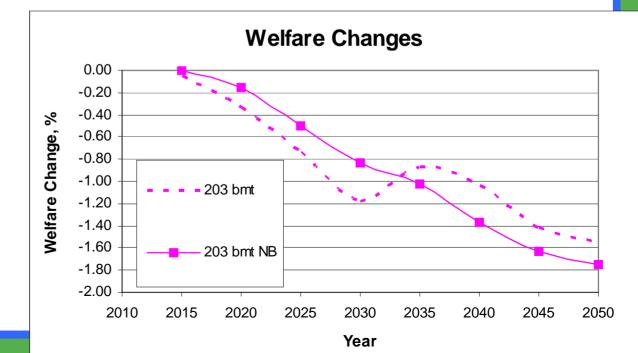


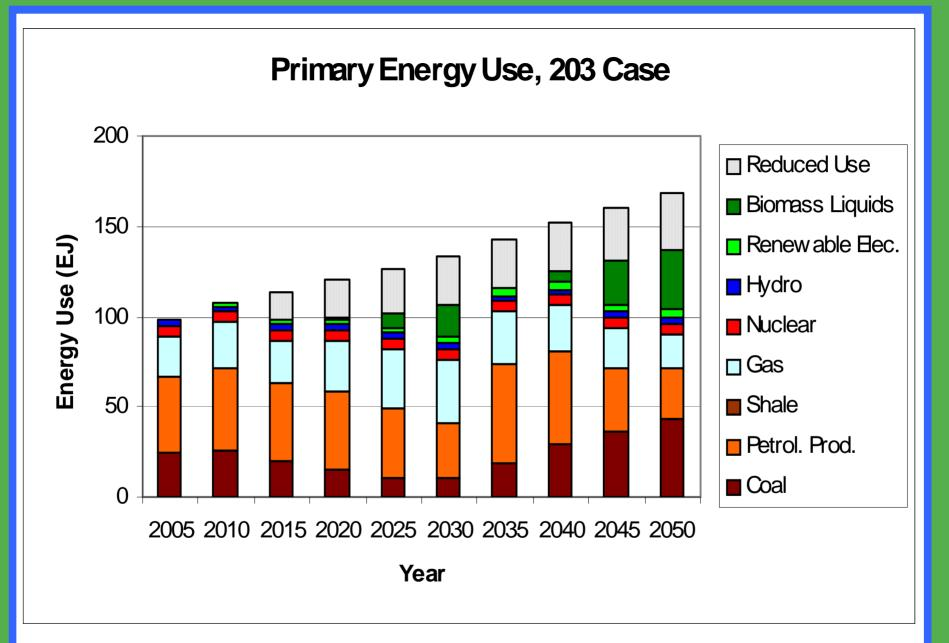
Effects on Petroleum Prices

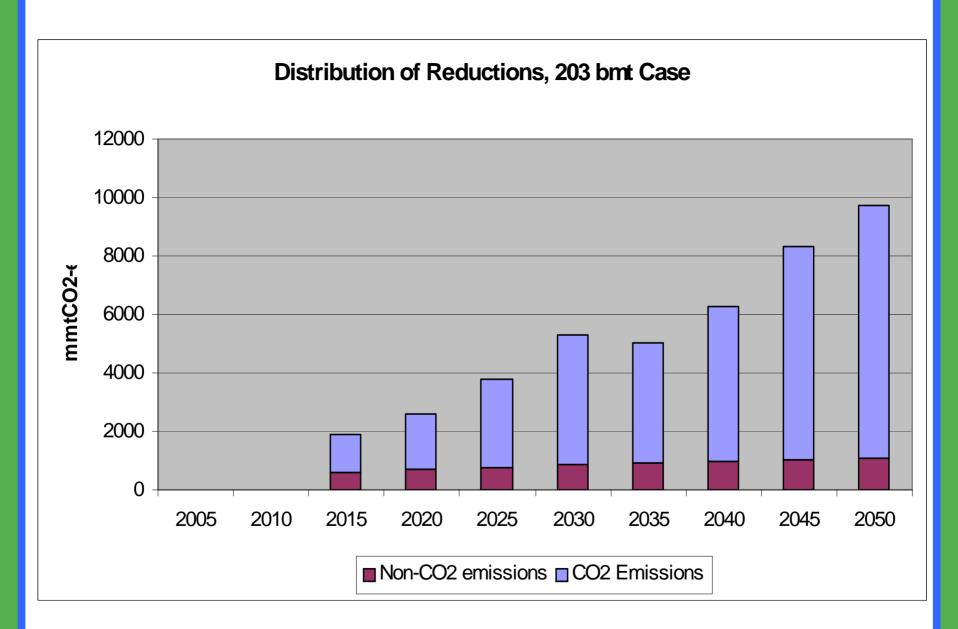


CO₂-e Prices









Impacts on Temperature Change

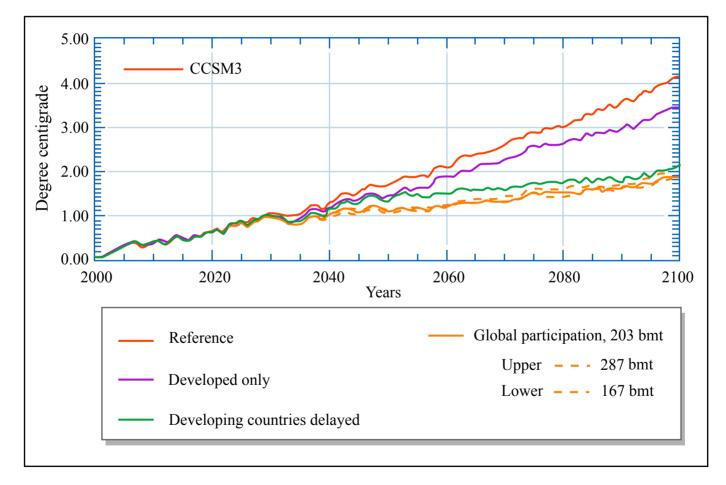


Figure by MIT OpenCourseWare.