Allison Rae

Paramount Industries

Rhode Island School of Design ID 87'

Prototyping Overview

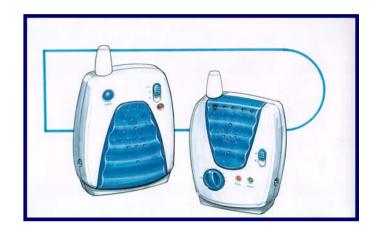
Prototyping for Mechanical Parts

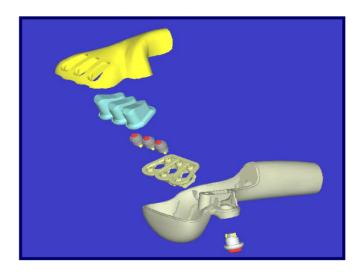


Paramount Industries

Started as prototyping vendor, then added:

- Industrial Design
- Product Engineering
- Product verification
- Breadboard models
- Computer Animations
- Graphic Design





Rapid Prototyping		Material	Cost for Ball	Delivery for			Surface scale 1-
Chart- 3D data required	Common uses	Description	Tray	Ball Tray	Tolerance	Layer height	4 fine to coarse
SLA							
Stereo Lithography Apparatus		liquid photopolymer				0.002- 0.005	
standard	appearance models, casting masters	rigid	\$300	2 days	+/002 +/005	0.005	1
flex resin	more durable appearance models	flexible	\$300	2 days	+/002 +/005	0.005	1
SLS							
Selective Laser Sintering		thermoplastic powder					
Nylon	living hinges, snap fits, functional models	nylon, polyamide	\$250	2 days	+/007	0.004	2
Glass Filled Nylon	extremely durable	33% glass filled	\$250	2 days	+/007	0.004	2
Somos, elastomeric	soft touch parts	like Santoprene	\$200	2 days	+/007	0.004	2
Castform	investment cast masters	styrene/wax	\$300	4 days	+/007	0.004	2
FDM,							
Fuse Deposition Modeling		modeling filament					
ABS	replicate ABS	thermoplastic	\$250	2days	+/005 +/010	0.005 - 0.016	4
Polycarbonate	replicate PolyCarb	thermoplastic	\$250	2 days	+/005 +/010	0.01	4
ZCorp	form study models, colors available	starch	\$150	2 days	+/005 +/010	0.003 - 0.010	3



Rapid Prototyping- SLS



Other Prototyping Methods	Common uses	Benefits	Input/ Process	Delivery	Tolerance	Material characteristics	Quantities
Fabrication							
hand made models	form study models, wax models, breadboard models, LooksLike/WorksLike models	achieve geometry too complex for 3D CAD, multiple materials	napkin sketch to part drawings	complexity dependant	as needed	limitless	1-5
Urethane Castings							
Silicone RTV Molds, cast urethane resins	sales samples, LL/WL models,	replicates production, fast, inexpensive, color	pattern/ cast silicone	1-2 weeks	+/001- .100 in/in	rigid, flexible, clear, hollow, insert and co-molding, production <i>like</i> materials	10 - <50
Thermoforming							
Sheet thermoplastics	wall thickness housings, blister packaging	quick, molds and produce many parts	pattern or mold	.5-2 weeks	+/010060	simple geometry, opaque and clear	prototype & production
Investment Casting							
metal cast process	engineering check models	production materials	pattern	2-4 weeks	material dependant	metals, zinc to titanium	prototype & production
CNC Machining							
Computer numeric controlled machining	engineering check models, strong parts	production materials	part drawings, 3D data	geometry dependant	limitless	all plastic and metals	prototype & production

Wax Sculpting



Fabricated Model



Cast Urethane Samples



Vacuum Forming




Pattern

Part

Investment Casting

- 1. Wax Pattern is created (positive)
- 2. Pattern is dipped in ceramic slurry and then fine sand
- 3. Assembly is de-waxed by applying heat
- 4. Molten metal is poured into shell
- Creates metal parts that are difficult or impossible to machine

CNC Machining



						Material	
Prototype Tooling	Uses	Benefits	Input/ Process	Delivery	Tolerance	characteristics	Quantities
Aluminum	test production	faster and less	2D, 3D data,	1-10 weeks	+/002 in/in	medium temp	25K- <50k
	materials and part	expensive than	Pattern/ CNC			thermoplastics	
	geometry	production	EDM,				
		tooling	pantograph				
Pre-Hard Steel (P-20)	same as aluminum,	same as	2D, 3D data,	1-10 weeks	production	all thermoplastics	100K - <250K
	longer tool life, more	aluminum	Pattern/ CNC			w/ glass	
	complex tools, wider		EDM,				
	range of materials		pantograph				
						Material	
Production Tooling	Uses	Benefits	Input/ Process	Delivery	Tolerance	characteristics	Quantities
Hardened Steel, Multi Cavity	all materials	large quantities,	2D, 3D data,	complexity	production	all thermoplastics	1M +
		lower part cost	Pattern/ CNC,	dependant		w/ glass	
			EDM,				
			pantograph				

Prototype Tooling



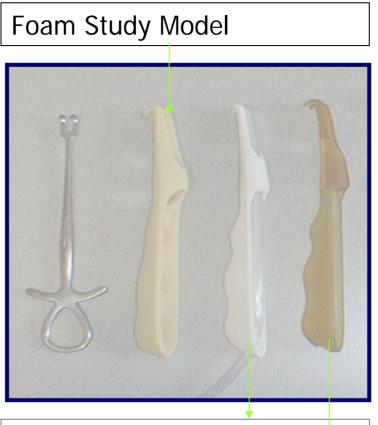
Prototype Tooling Aluminum or Pre-hardened Steel

- Process, machined, EDM
- Tool Life: 12 250,000
- Benefits:
 - Low volume production
 - High accuracy
 - Most Thermoplastics
- Delivery: 4-6 weeks



Types of Models

- Concept
 Functional, bread boards, form
- Looks like model Photography, presentations
- Looks like/ works like Sales samples, market testing
- Tooling patterns
- Engineering check models Confirm geometry, test production materials, prove function



Verification Model SLS

Clinical Trial Prototype, Autoclavable GE Ultem: CAM/CNC

Concept Models


- Purpose; Study scale, develop form, explore ergonomics
- Input; Sketches, verbal description, 3D data
- Process and materials;
 - Hand build, foam, insulation or urethane, foam core, clay, cannibalize existing products
 - Rapid prototyping, Z Corp, SLS, SLA
 - Machining, block, tube and sheet stock
- Tolerances; Not important
- Quantity; Usually ONE

Concept Model



Handmade foam model to explore form Chosen for speed, 3D data not available

Concept Breadboard Model



Fabricated by hand

Chosen to accommodated many materials

Looks Like Model (LL Model)

- **Purpose**, aesthetic
 - Shows surface finish; color, clear parts, labels, tactile materials

Looks Like/ Work Like Model (LL/WL)

- Purpose, same as above including functional requirements.
 - Draft included only as it effects the performance.
 - Cored for function only.
 - Materials used to replicate production material performance.
 - Includes batteries, electronics, springs, LEDs .

Process and materials.

- Rapid prototypes, SLS, SLA.
- Castings/ urethane, silicone.
- Machining/ stock plastic.
- Tolerances, tight as needed.
- Quantity, 1-12.

Looks Like/ Works Like



SLA master RTV Mold, Cast Urethane Chosen for production *like* resins

LooksLike/WorksLike



Urethane Casting from SLA master and RTV molds Chosen to replication production parts in accuracy, color and texture

Tooling Pattern



Fabricated by hand

Chosen to accommodate highly complex geometry

Engineering Models

- Purpose, confirm geometry, test production materials, review function
- Input, 3D data, detailed part drawings
- Process and materials
 - Rapid prototyping/ SLS, FDM, SLA
 - CNC or machined/ production materials
 - Prototype molds/ production materials
- Tolerances, critical
- Quantity, usually ONE

Engineering Model



Rapid Prototype, SLA

Chosen for accuracy and speed


Engineering Model



Rapid Prototype, SLS Glass Filled Nylon

Chosen for durability to withstand testing

Prototype Molded Parts



Aluminum Prototype Injection Mold

Chosen to prove material adhesion and for market testing

Qualifying your prototyping needs

- What type of model do you need?
- What type of input do you have?
 - sketches, control drawings, 3D data
- Is the production material required?
- What are the tolerances?
- How many do you need?
- When do you need it?
- Are you working within a budget?

PD Efficiency

The right questions will improve PD efficiency

- Identify risk in your project
- Formulate questions, that if answered, will reduce/eliminate risk
- Use models/prototypes to get the answers
- Target individual questions at first.

Repeat as necessary.

Can use other tools to answer questions.

MIT OpenCourseWare https://ocw.mit.edu

15.783J / 2.739J Product Design and Development Spring 2006

For information about citing these materials or our Terms of Use, visit: https://ocw.mit.edu/terms.