Introduction to the American Political Process

Class 23: Racial Politics

Asya Magazinnik (Professor)

Overview

1. Readings

Cramer, "The Politics of Resentment"

Dawson, "Behind the Mule"

White and Laird, "Steadfast Democrats"

Tesler, "Post-Racial or Most Racial?"

Readings

Black Partisanship

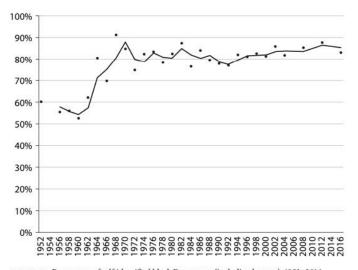


FIGURE 0.1. Percentage of self-identified black Democrats (including leaners), 1952-2016

Black Income Distribution

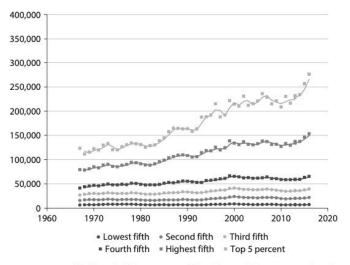
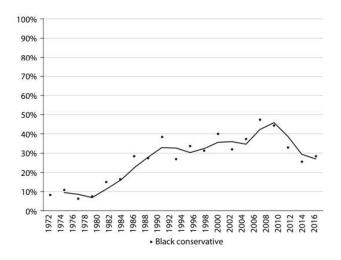


FIGURE 0.2. Mean black household income in 2016 dollars. Source: U.S. Census Bureau (2018).

Black Conservatism



Black Partisanship by Issue

TABLE 0.1. Percentage of Democratic Identification by Conservative Issue Position and Race, 2012 ANES

	Black	White	Asian	Hispanio
Govt. should let each person get ahead on own	77.4	21.6	35.7	45.5
No regulation of businesses to protect environment	74.1	15.9	10.0	37.9
Oppose increasing taxes on millionaires	82.2	10.0	8.3	43.6
Govt. should provide many fewer services	68.9	17.6	36.4	35.9
Govt. should make it easier for people to buy a gun	75.0	17.8	0.0	35.2
By law, abortion should never be permitted	72.8	21.8	18.2	51.3
Favor death penalty	85.2	37.1	46.8	57.2
Oppose laws to protect gays and lesbians	91.3	19.5	18.7	40.0
Oppose university affirmative action	87.9	32.3	41.5	52.1
Oppose workplace affirmative action	87.7	33.1	45.4	51.0
Blacks should help themselves (and not receive govt. assistance)	78.8	29.1	40.8	49.1

Dawson, "Behind the Mule"

Question: Why the relative homogeneity in black partisanship despite growing heterogeneity in economic circumstances?

- · Race:
 - Residential segregation \rightarrow schooling, property values \rightarrow racial wealth gap
- · Class:
 - Increasing economic diversity among black Americans (more people in poverty/unemployed, and a bigger middle class)
 - · As diversity continues to grow, should get divergent interests

Dawson, Michael C. In Behind the Mule: Race and Class in African-American Politics. Princeton University Press, 1995. © Princeton University Press, All rights reserved. This content is excluded from our Creative Commons license. For more information, see https://ocw.mit.edu/help/faq-fair-use/.

Dawson, "Behind the Mule"

Linked Fate: The degree to which African Americans believe their own interests are linked to those of their racial group

- Informational shortcut
- But, needs to ultimately serve best interests

Measuring linked fate:

- Survey question: "Do you think that what happens generally to the black people in this country will have something to do with what happens in your life?"
- Low linked fate \rightarrow class drives vote choice; high linked fate \rightarrow race drives vote choice

Dawson, Michael C. In Behind the Mule: Race and Class in African-American Politics. Princeton University Press, 1995. © Princeton University Press. All rights reserved. This content is excluded from our Creative Commons license. For more information, see https://ocw.mit.edu/help/faq-fair-use/.

What do we learn from survey research on linked fate?

Mutually reinforcing beliefs that blacks are in an economically subordinate position and in linked fate

No class-based differences in beliefs in economic subordination

Higher education \rightarrow belief in black economic subordination \rightarrow belief in linked fate

 Thus, opposite of prediction that ties to black community weaken as one gets wealthier

Other findings:

- Urban residency and exposure to mainstream media weaken belief in linked fate
- · Regular churchgoing slightly strengthens belief in linked fate

White and Laird, "Steadfast Democrats"

Solidarity politics: a group has the greatest political power when it acts in unison

Collective action problem has to be overcome:

- Racialized social constraint
- Enforced through black social networks and institutions: churches, high schools and colleges, communities

Evidence 1: Interviewer Effects

TABLE 4.2. Percentage of Self-Identified Black Democrats (Including Leaners) by Race of Interviewer, ANES and GSS Cumulative Files

A. ANES

	Non-black interviewer	Black interviewer	Difference	
Unadjusted				
95% CI	80.5	93.3	12.8*	
	[78.4, 82.5]	[91.1, 95.5]		
Adjusted				
Logistic regression	81.2	91.9	10.7*	
95% CI	[79.1, 83.2]	[89.2, 94.7]		
Propensity score matching (ATE)			7.3*	

Notes: Pretreatment adjustments for year of survey, age, sex, South, married, and interviewer gender. The 95% CI is in brackets.

Evidence 2: Experiment

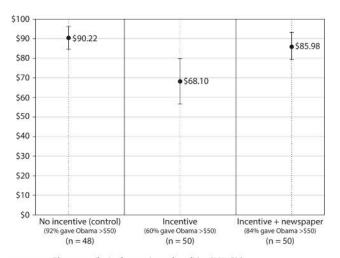


FIGURE 6.3. Obama contribution by experimental condition (95% CIs)

Tesler, "Post-Racial or Most Racial?"

Deepening racialization of politics under Obama:

- 50% racial gap in presidential approval for Obama: 92% of black respondents and 40% of whites
- Contrast to Clinton (high approval among black respondents, but would move in concert with white respondents—and smaller gap)
- · Departure of white people into Republican party
- Immigration \rightarrow sorting of Hispanics
- Asian Americans: strong Democratic allegiance despite economic motives

Increasing identification of Republican partisanship with whiteness.

MIT OpenCourseWare https://ocw.mit.edu

17.20 Introduction to the American Political Process Fall 2020

For information about citing these materials or our Terms of Use, visit: https://ocw.mit.edu/terms.