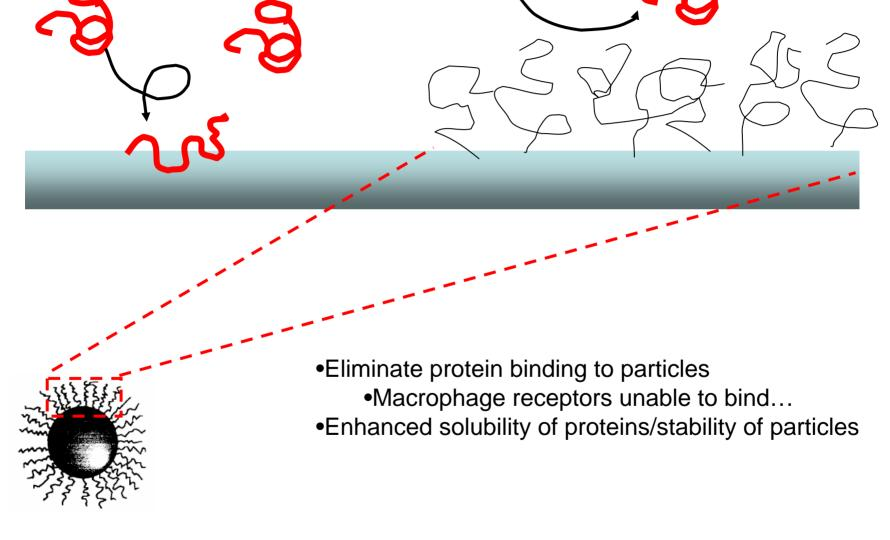
Stealth particles (continued) Biology of vaccination

Last Time:	carriers continued; avoiding the RES
Today:	polymer brush theory for protein resistant stealth particles basic biology of primary immune responses and vaccination
Reading:	Plotkin and Orenstein, 'The Immunology of Vaccination,' from <i>Vaccines</i> 3 rd ed., pp. 28-39 Abbas et al. 'General properties of immune responses,' from <i>Cellular and Molecular Immunology</i> 4 th ed. Pp. 3-16

Supplementary Reading:

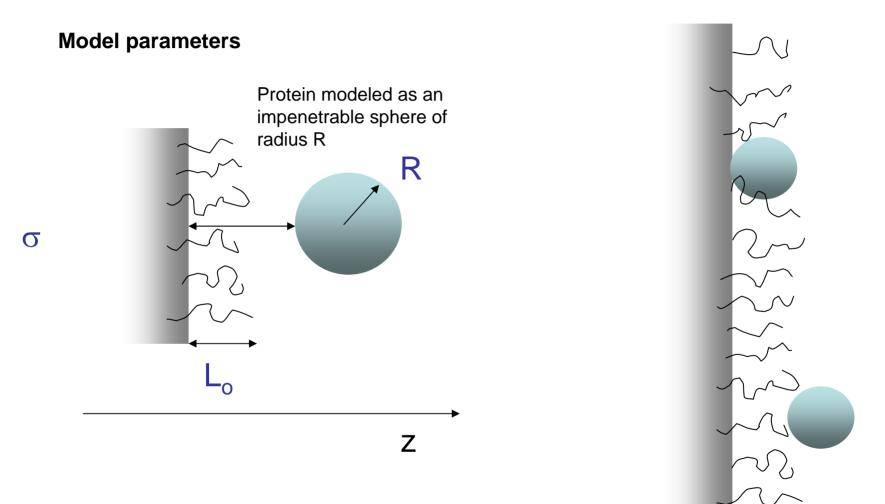
ANNOUNCEMENTS:

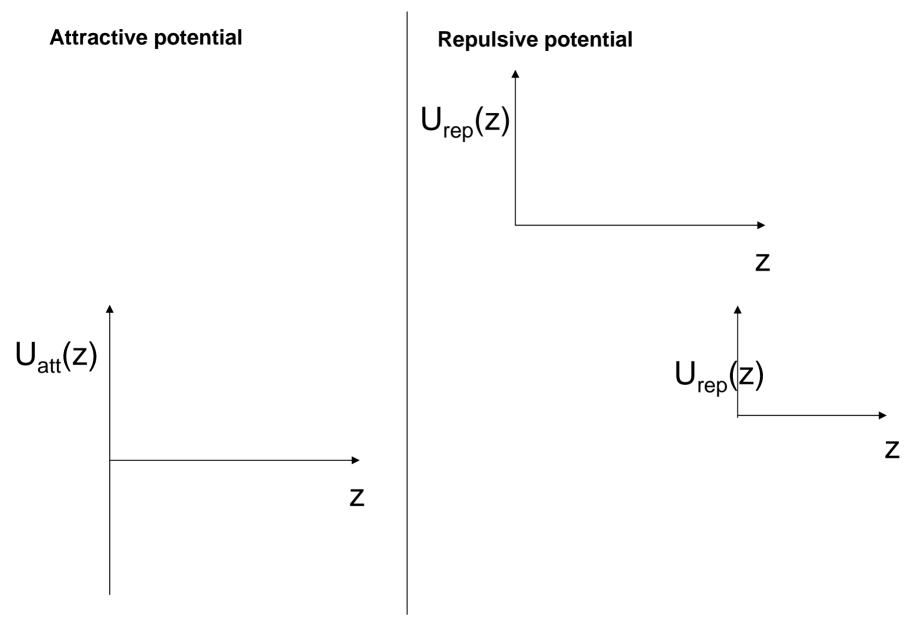
Take-home exam 2 out today- due last day of class



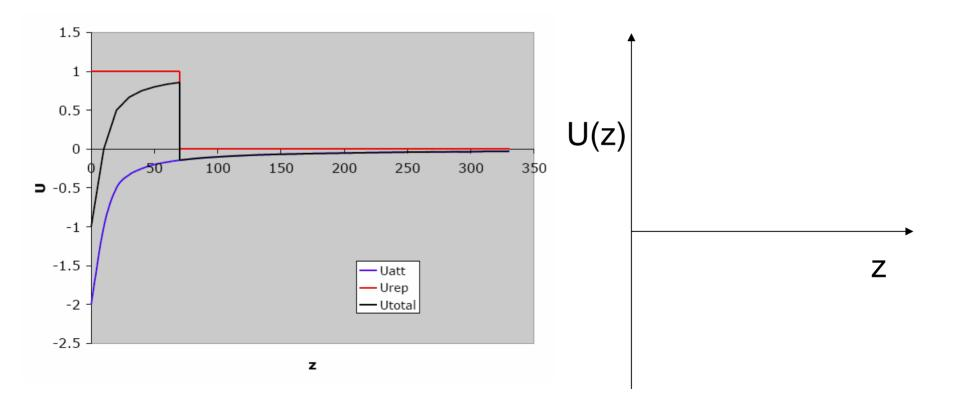
'stealth' particles: avoiding the reticulorendothelial system

Theory of protein-resistant surfaces

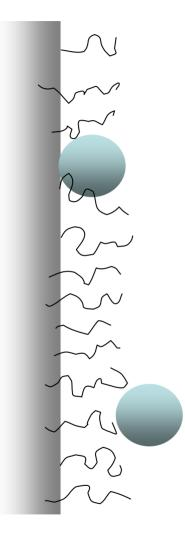




Total potential:

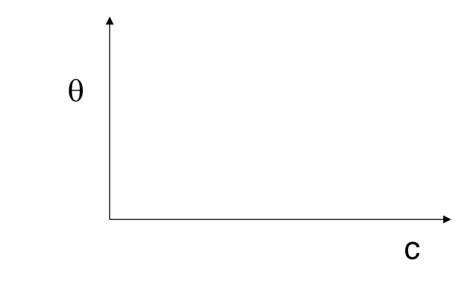


Adsorption of small proteins

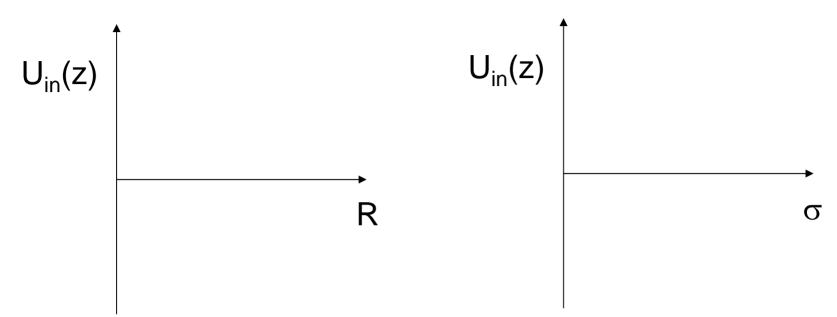


Langmuir binding model:

- 1) Proteins are dilute- do not interact with one another
- 2) Proteins bind to a finite number of unique surface sites



Achieving protein-resistant stealth particles



What condition for equilibrium primary protein adsorption resistance?

Adsorption of large vs. small proteins

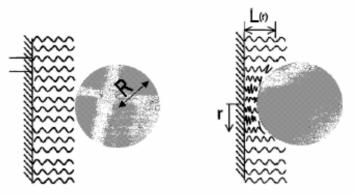


Figure 2. Large proteins can approach the surface only by compressing the brush. The free energy penalty associated with the compression mechanism favors secondary adsorption at the outer edge of the brush.

Figure removed for copyright reasons. Please see: Figure 3 in Halperin, A. "Polymer Brushes that Resist Absorption of Model Proteins: Design Parameters."

Langmuir 15 (1999): 2525-2533.

Kinetic protein resistance:

Depends on L_o and σ , but s,R dependence still dominates

Comparison of theory with experiment

Surface plasmon resonance measurements:

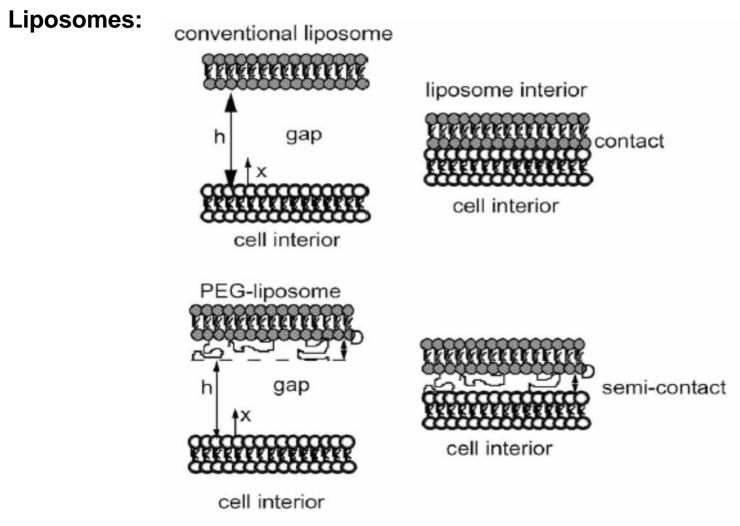
Figure removed for copyright reasons.

Please see: Figure 7 in Efremova, et al. "Measurements of Interbilayer Forces and Protein Adsorption on Uncharged Lipid Bilayers Displaying Poly(ethylene glycol) Chains." *Biochemistry* 39 (2000): 3441-51.

Comparison of theory with experiment

Figure removed for copyright reasons. Please see: Figure 9 in Efremova, et al. "Measurements of Interbilayer Forces and Protein Adsorption on Uncharged Lipid Bilayers Displaying Poly(ethylene glycol) Chains." *Biochemistry* 39 (2000): 3441-51. Figure removed for copyright reasons. Please see: Figure 9 in Efremova, et al. "Measurements of Interbilayer Forces and Protein Adsorption on Uncharged Lipid bilayers Displaying Poly(ethylene glycol) Chains." *Biochemistry* 39 (2000): 3441-51.

Additional benefits of PEGylated carriers: improved carrier stability



Synthesis of 'stealth' particles

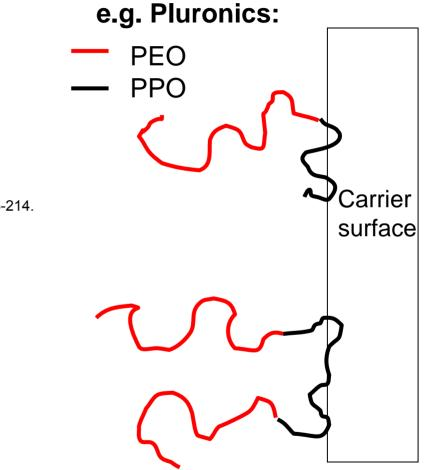
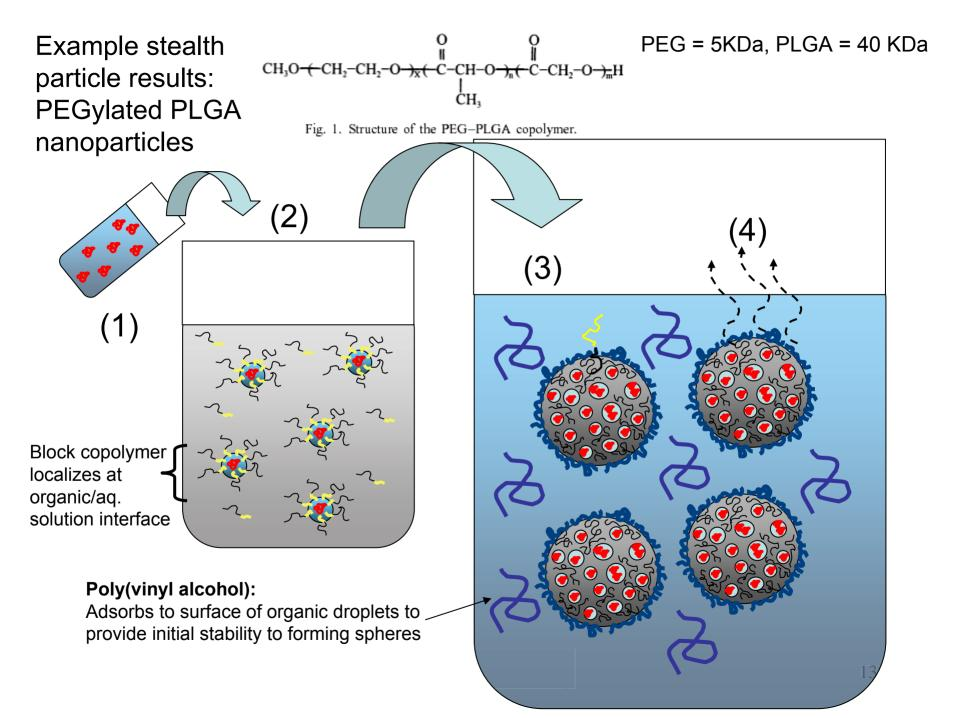
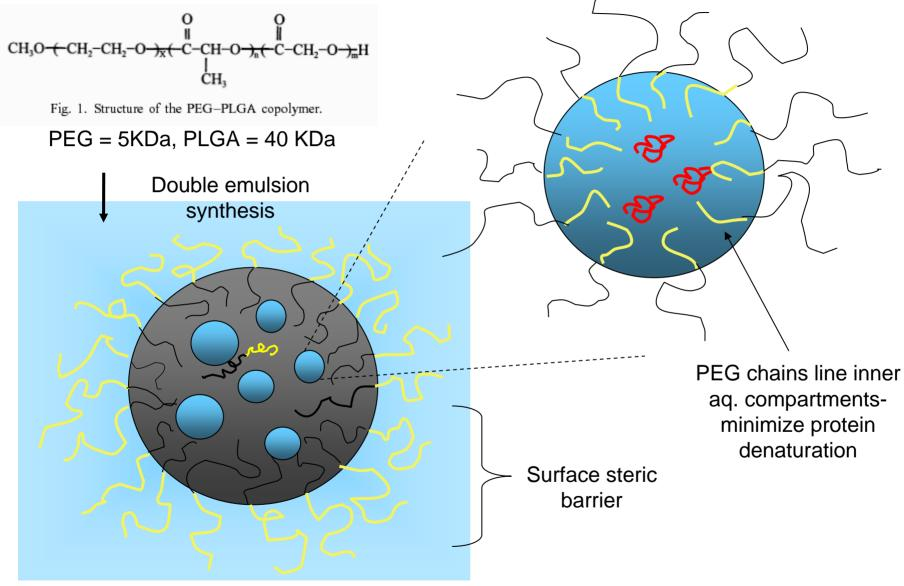


Image removed for copyright reasons.

Please see: Stolnik, et al. "Long Circulating Microparticulate Drug Carriers." *Advanced Drug Delivery Reviews* 16 (1995): 195-214.



Block copolymer localization at aqueous/polymer interfaces



Lecture 19 Spring 2006

Release properties of diblock particles

Image removed due to copyright restrictions. Please see: Li, Y., et al. "PEGylated PLGA Nanoparticles as Protein Carriers: Synthesis, Preparation and Biodistribution in Rats." *Journal of Control Release* 71 (2001): 203-11. Figure removed due to copyright restrictions. Please see: Figure 6 in Li, Y., et al. "PEGylated PLGA Nanoparticles as Protein Carriers: Synthesis, Preparation and Biodistribution in Rats." *Journal of Control Release* 71 (2001): 203-11.

Increased $t_{1/2}$ in blood:

Altered biodistribution:

Figure removed due to copyright restrictions. Please see: Figure 7 in Li, Y., et al. "PEGylated PLGA Nanoparticles as Protein Carriers: Synthesis, Preparation and Biodistribution in Rats." *Journal of Control Release* 71 (2001): 203-11. Graph removed due to copyright restrictions. Please see: Li, Y., et al. "PEGylated PLGA Nanoparticles as Protein Carriers: Synthesis, Preparation and Biodistribution in Rats." *Journal of Control Release* 71 (2001): 203-11.

Clinically-approved stealth carriers

- PEG-GCSF (granulocyte colony stimulating factor, Amgen) 2002
 - Pegylated GCSF (cytokine)
 - Reduction of febrile neutropenia associated with chemotherapy
- Pegademase (Adagen) 1990
 - o Pegylated adenosine deaminase (enzyme)
 - o Treatment of severe combined immunodeficiency (SCID)- hereditary lack of adenosine deaminase
- Pegaspargase (Oncaspar)
 - Pegylated asparaginase (enzyme)
 - Treatment of leukemia
 - Leukaemic cells cannot synthesize asparagines; asparaginase kills cells by depleting extracellular sources of this amino acid
- Pegylated IFN-α2a (Pegasys) 2001
 - o Treamtent of hepatitis C
- Doxil (Alza) 1995-2003
 - Pegylated liposomes carrying anti-cancer drug doxorubicin
 - Improves treatment from daily 30min injections for 5 days every 3 weeks to once-a-month single injections
 - Approved for treatment of Karposi's sarcoma, ovarian cancer, and breast cancer⁸

Delivery into cells once the target tissue is reached: Cell type-dependent endocytosis limits

Internalization of 200nm-diam particles by carcinoma cell line:

Image removed for copyright reasons. Please see: Zuner, et al. *J Contr Rel* 71, 39 (2001).

Table removed for copyright reasons. Please see: Table 1 in Zuner, et al. *J Contr Rel* 71, 39 (2001).

Endpoint for most particles: endosomal compartments

Figure removed due to copyright restrictions. Please see: Figure 2 in Chithranl, et al. *Nano Lett* 6 (2006): 662-668.

FOCUS TOPIC: INTEGRATING BIOLOGICAL KNOWLEDGE INTO BIOMATERIALS DESIGN FOR VACCINES

Basic Biology of Vaccination

KEY EFFECTORS OF ADAPTIVE IMMUNITY

Image removed due to copyright reasons.

Please see: Abbas, A. K., and A. H. Lichtman. Cellular and Molecular Immunology. San Diego, CA: Elsevier, 2005. ISBN: 1416023895.

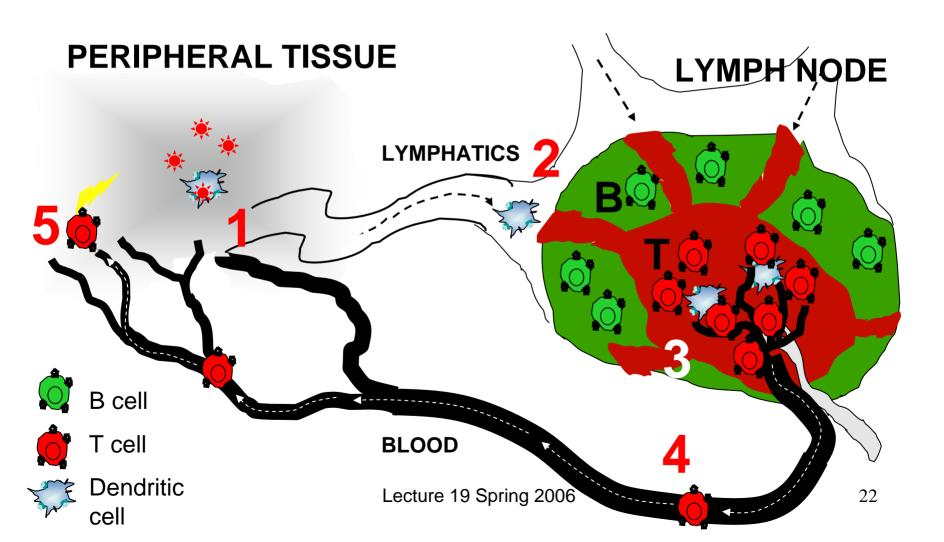
THE CLONAL IMMUNE SYSTEM

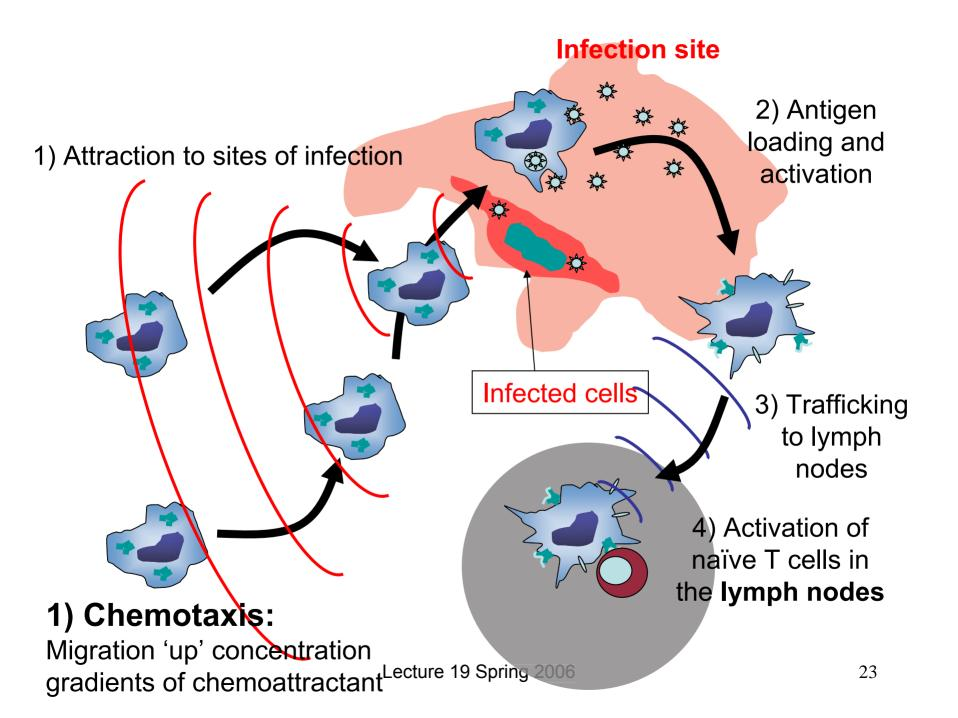
Arstila et al. *Science* **286**, 958 (1999) Blattman et al. *J. Exp. Med.* **195**, 657 (2002)

Lecture 19 Spring 2006

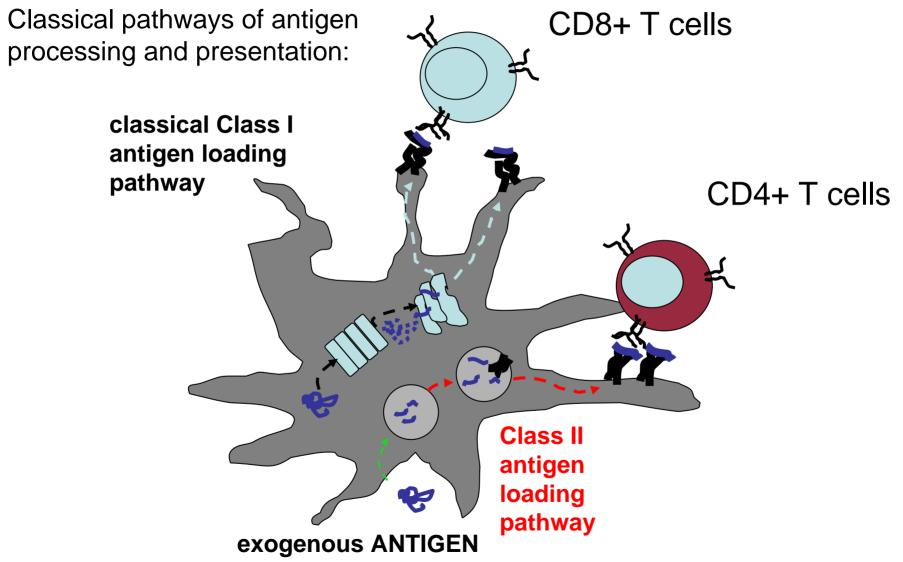
Physiology of the primary immune response

Image removed due to copyright restrictions. Please see: Katakai, et al. *JEM* 200 (2004): 783-792.

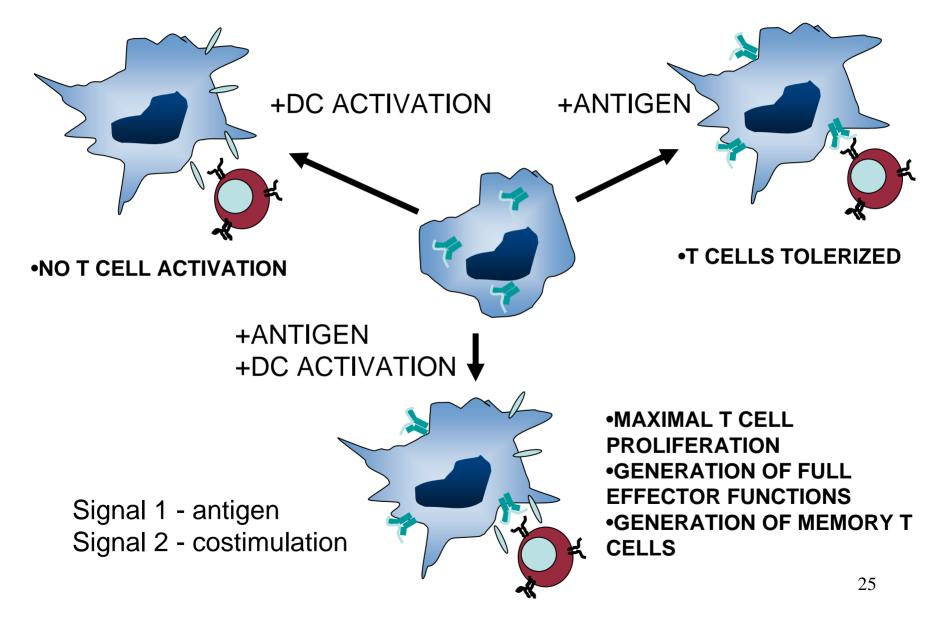




Biology of dendritic cells in T cell activation



Antigen is one of (at least) two signals that must be delivered by a vaccine

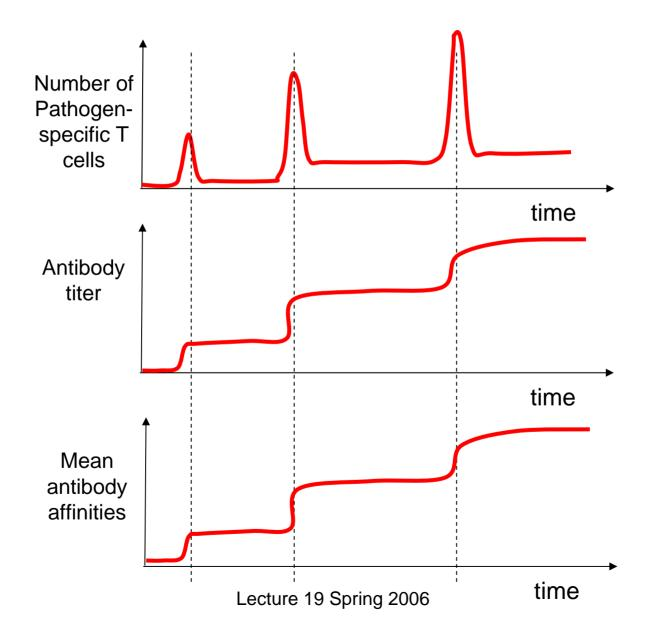


B cell activation

Image removed due to copyright restrictions.

Please see: Abbas, A. K., and A. H. Lichtman. Cellular and Molecular Immunology. San Diego, CA: Elsevier, 2005. ISBN: 1416023895.

Induction of immunological memory (the basis of vaccination)



OBJECTIVES OF VACCINATION

Image removed due to copyright restrictions. Please see: Neutra, and Kozlowski. *Nat Rev Immunol* 6 (2006): 148-158.

Prophylactic vs. therapeutic immunization

Two situations where vaccination is of interest:

(1) Therapeutic vaccine:

(2) Prophylactic vaccine:

ROUTES OF IMMUNIZATION

Image removed due to copyright restrictions. Please see: "Mitragotri." *Nat Rev Immunol* 5 (2005): 905-916.

Further Reading

- 1. Varga, C. M., Hong, K. & Lauffenburger, D. A. Quantitative analysis of synthetic gene delivery vector design properties. *Mol Ther* **4**, 438-46 (2001).
- 2. Varga, C. M., Wickham, T. J. & Lauffenburger, D. A. Receptor-mediated targeting of gene delivery vectors: insights from molecular mechanisms for improved vehicle design. *Biotechnol Bioeng* **70**, 593-605 (2000).
- 3. Segura, T. & Shea, L. D. Materials for non-viral gene delivery. *Annual Review of Materials Research* **31**, 25-46 (2001).
- 4. Segura, T. & Shea, L. D. Surface-tethered DNA complexes for enhanced gene delivery. *Bioconjugate Chemistry* **13**, 621-629 (2002).
- 5. Vijayanathan, V., Thomas, T. & Thomas, T. J. DNA nanoparticles and development of DNA delivery vehicles for gene therapy. *Biochemistry* **41**, 14085-94 (2002).
- 6. Demeneix, B. et al. Gene transfer with lipospermines and polyethylenimines. *Adv Drug Deliv Rev* **30**, 85-95 (1998).
- 7. Boussif, O. et al. A versatile vector for gene and oligonucleotide transfer into cells in culture and in vivo: polyethylenimine. *Proc Natl Acad Sci U S A* **92**, 7297-301 (1995).
- 8. Zanta, M. A., Boussif, O., Adib, A. & Behr, J. P. In vitro gene delivery to hepatocytes with galactosylated polyethylenimine. *Bioconjug Chem* **8**, 839-44 (1997).
- 9. Rungsardthong, U. et al. Effect of polymer ionization on the interaction with DNA in nonviral gene delivery systems. *Biomacromolecules* **4**, 683-90 (2003).
- 10. Rungsardthong, U. et al. Copolymers of amine methacrylate with poly(ethylene glycol) as vectors for gene therapy. *J Control Release* **73**, 359-80 (2001).
- 11. Oupicky, D., Parker, A. L. & Seymour, L. W. Laterally stabilized complexes of DNA with linear reducible polycations: strategy for triggered intracellular activation of DNA delivery vectors. *J Am Chem Soc* **124**, 8-9 (2002).
- 12. Ewert, K. et al. Cationic lipid-DNA complexes for gene therapy: understanding the relationship between complex structure and gene delivery pathways at the molecular level. *Curr Med Chem* **11**, 133-49 (2004).
- 13. Martin-Herranz, A. et al. Surface functionalized cationic lipid-DNA complexes for gene delivery: PEGylated lamellar complexes exhibit distinct DNA-DNA interaction regimes. *Biophys J* 86, 1160-8 (2004).
- 14. Bonifaz, L. C. et al. In Vivo Targeting of Antigens to Maturing Dendritic Cells via the DEC-205 Receptor Improves T Cell Vaccination. *J Exp Med* **199**, 815-24 (2004).
- 15. Kircheis, R., Wightman, L. & Wagner, E. Design and gene delivery activity of modified polyethylenimines. *Advanced Drug Delivery Reviews* **53**, 341-358 (2001).

Further Reading

- 1. Moghimi, S. M., Hunter, A. C. & Murray, J. C. Long-circulating and target-specific nanoparticles: theory to practice. *Pharmacol Rev* **53**, 283-318 (2001).
- 2. Li, Y. et al. PEGylated PLGA nanoparticles as protein carriers: synthesis, preparation and biodistribution in rats. *J Control Release* **71**, 203-11 (2001).
- 3. Stolnik, S., Illum, L. & Davis, S. S. Long Circulating Microparticulate Drug Carriers. *Advanced Drug Delivery Reviews* **16**, 195-214 (1995).
- 4. Kozlowski, A. & Harris, J. M. Improvements in protein PEGylation: pegylated interferons for treatment of hepatitis C. *J Control Release* **72**, 217-24 (2001).
- 5. Harris, J. M. & Chess, R. B. Effect of pegylation on pharmaceuticals. *Nat Rev Drug Discov* **2**, 214-21 (2003).
- 6. Efremova, N. V., Bondurant, B., O'Brien, D. F. & Leckband, D. E. Measurements of interbilayer forces and protein adsorption on uncharged lipid bilayers displaying poly(ethylene glycol) chains. *Biochemistry* **39**, 3441-51 (2000).
- 7. Halperin, A. Polymer brushes that resist adsorption of model proteins: Design parameters. *Langmuir* **15**, 2525-2533 (1999).
- 8. Allen, T. M. & Cullis, P. R. Drug delivery systems: entering the mainstream. *Science* **303**, 1818-22 (2004).