Full name:	Student id:

21m.380 · Music and Technology Recording Techniques & Audio Production

Second Quiz (QZ2)
Editing, cables & patchbays, eqs, stereo recording, dynamics

Monday, October 24, 2016 20 minutes, 5% of total grade

### 1 Basic sound editing techniques

#### 1.1 Sample rate and bit depth (12%)

Name two commonly used values for the following quantities in digital audio. List the numeric value (e.g., 32) on the left and the correct corresponding unit (e.g., Hz) on the right.

- 1. Bit rate:
  - <u>192</u> <u>kbit s<sup>-1</sup></u>
  - <u>256</u> <u>kbit s<sup>-1</sup></u>
- 2. Sample rate:
  - <u>44100</u> <u>Hz</u>
  - <u>96 kHz</u>
- 3. Bit depth:
  - <u>24</u> <u>bit</u>
  - <u>16</u> <u>bit</u>

#### 1.2 Audio file formats (9%)

Which form of data compression do the following digital audio file formats use?

- 1. A .ogg file using the *Vorbis* codec
  - O Uncompressed
  - O Lossless compression
  - Lossy compression
- 2. An .aiff file with PCM-encoded audio data
  - Uncompressed
  - O Lossless compression
  - O Lossy compression
- 3. An .m4a file using the ALAC codec
  - O Uncompressed
  - Lossless compression
  - O Lossy compression

### 2 Cables and patchbays

#### 2.1 Connectors (7%)



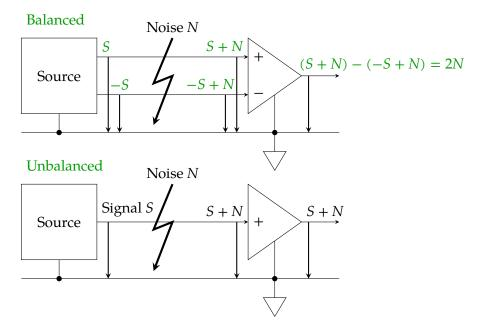
- 1. Which connector does the figure above show?
  - O Rca
- O Ts
- X Trs
- $OX_{LR}$
- ${\bf 2.} \ \ Could \ this \ connector \ carry \ a \ balanced \ mono \ signal?$ 
  - Yes

O No

(© Neutrik AG. All rights reserved. This content is excluded from our Creative Commons license. For more information, see http://ocw.mit.edu/help/faqfair-use/)

Initials: \_\_\_\_ . \_\_\_\_ .


#### 2.2 Balanced lines (12%)



- 1. Which half of the diagram shows the balanced connection?② Top halfO Bottom half
- 2. Label all five vertical arrows in the top half of the diagram (analogous to the bottom half), such that each indicates which signal the respective wire carries at that stage with respect to ground.

# 3 Filters and equalizers

### 3.1 EQ types (5%)



(© KarmaFX. All rights reserved. This content is excluded from our Creative Commons license. For more information, see http://ocw.mit.edu/help/faqfair-use/)

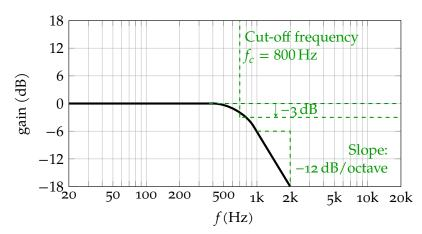
Which kind of equalizer (EQ) does the above figure show?

O Parametric

Graphic

### Initials: \_\_\_\_ . \_\_\_\_ .

### 3.2 Filter types and parameters (15%)



1. Which type of filter does the frequency response diagram above show?

Low-pass (or high-cut) filter

2. Quantify the filter's following parameters. Take note of the logarithmic x axis!

• Cut-off frequency:

800 Hz<sup>1</sup>

• Slope:

12 dB/octave<sup>2</sup>

## 4 Stereo recording techniques

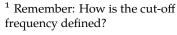
### 4.1 Which stereo recording technique? (10%)

- 1. Which of the four families of stereophonic recording techniques does the setup in the figure on the right belong to?
  - Coincident
  - O Spaced
  - O Mixed
  - O Binaural
- 2. Since the microphones shown in the figure are both cardioids, which stereo recording technique does the figure show?

XY

3. Which stereo recording technique would the figure show if both microphones were figure-of-eights?

Blumlein pair



<sup>&</sup>lt;sup>2</sup> Remember that frequency doubles with each octave.

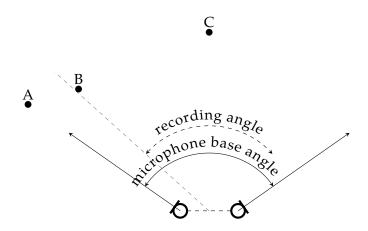


(© Microtech Gefell GmbH. All rights reserved. This content is excluded from our Creative Commons license. For more information, see http://ocw.mit.edu/help/

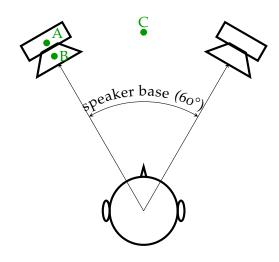
# 4.2 Recording angle (10%)

Initials: \_\_\_\_ . \_\_

Three sound sources A, B, and C are being recorded with an ORTF setup, whose visible microphone base angle and invisible recording angle are shown in the top figure below.

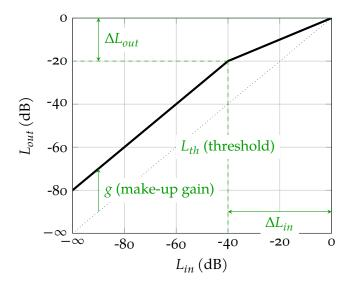


Which directions in the stereo image would you expect to hear these three sound sources from upon playback on a standard stereo loudspeaker setup? Mark the corresponding positions of all three phantom sources in the second figure below and identify each by name (A, B, C).



## 5 Dynamic range processing

### 5.1 Transfer function (20%)



- 1. Which dynamics processor does the above diagram show a transfer function of?
  - O Expander
  - O Limiter
  - Compressor
  - O Gate
- 2. Quantify its following parameters (including the correct sign):
  - Threshold:

• Make-up gain:

• Ratio:

$$R = \frac{\Delta L_{in}}{\Delta L_{out}} = \frac{40 \, \text{dB}}{20 \, \text{dB}} = \underline{2} : \underline{1}$$

- Knee:
  - O Soft
  - Hard
- 3. Clearly mark and label these quantitites (or, if that's not possible, those quantities that they derive from) in the above diagram. Show in particular how you derived your answer for what the processor's *ratio* is.

MIT OpenCourseWa	re
https://ocw.mit.edu/	

21M.380 Music and Technology: Recording Techniques and Audio Production Fall 2016

For information about citing these materials or our Terms of Use, visit: <a href="https://ocw.mit.edu/terms">https://ocw.mit.edu/terms</a>.