

Figure removed due to copyright restrictions.

Please see:

Freeman, Scott. *Biological Science*. Upper Saddle River, NJ: Prentice Hall, 2002. Figure 49-14 upper right. ISBN: 0130819239.

Preemptive competition occurs when individuals occupy space and prevent access to resources by other individuals. The space preempted by these barnacles is unavailable to competitors.

Figure removed due to copyright restrictions.

Please see:

Freeman, Scott. *Biological Science*. Upper Saddle River, NJ: Prentice Hall, 2002. Figure 49-14 middle left. ISBN: 0130819239.

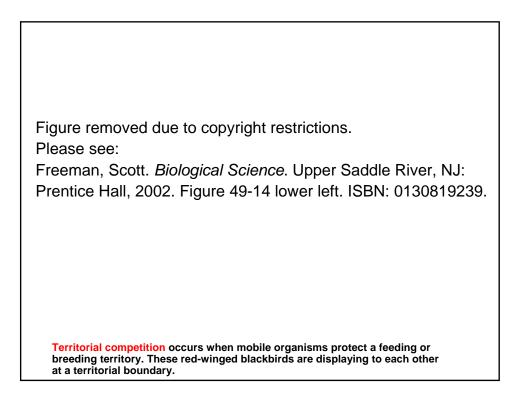
Overgrowth competition occurs when an organism grows over another, blocking access to resources. This large fern has overgrown other individuals and is shading them.

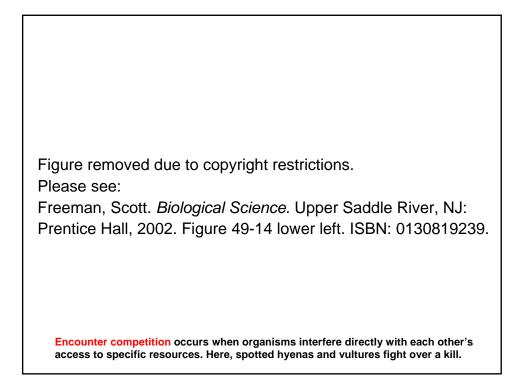
Figure removed due to copyright restrictions.

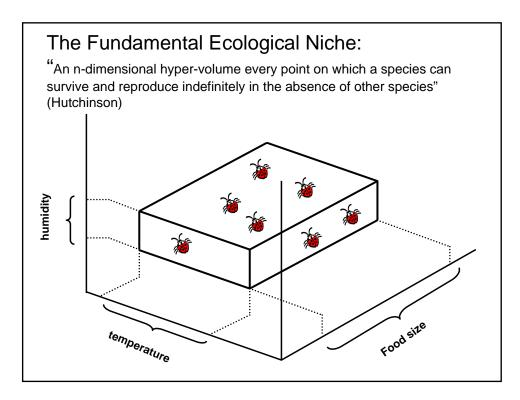
Please see:

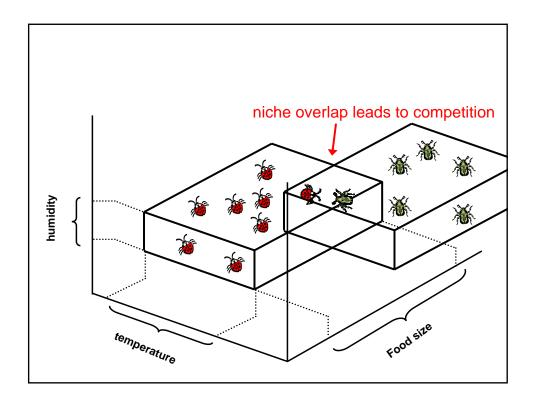
Freeman, Scott. *Biological Science*. Upper Saddle River, NJ: Prentice Hall, 2002. Figure 49-14 middle right. ISBN: 0130819239.

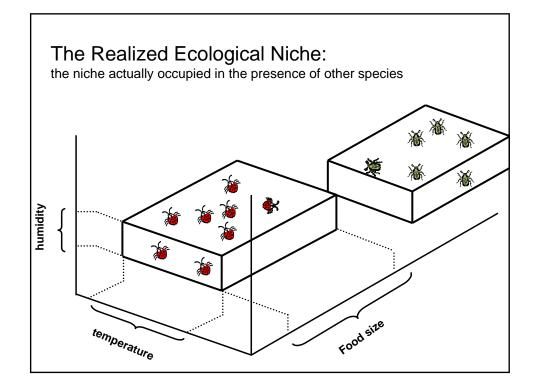
Chemical competition occurs when one species produces toxins that negatively affect another. Note how few plants are growing under these *Salvia* shrubs.









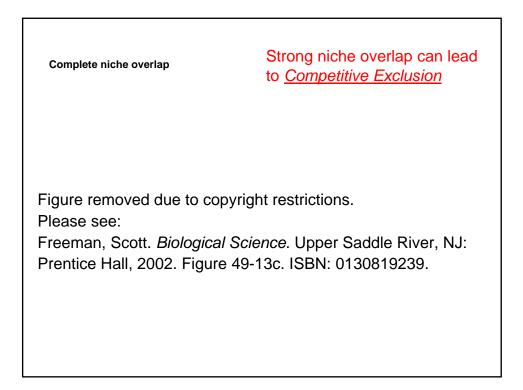


One species eats seeds of one size range
Figure removed due to copyright restrictions. Please see:
Freeman, Scott. <i>Biological Science</i> . Upper Saddle River, NJ: Prentice Hall, 2002. Figure 49-13a. ISBN: 0130819239.

Partial niche overlap: competition for seeds of intermediate size Partial niche overlap can lead to <u>Niche P**a**rtitioning</u> and <u>Competitive Coexistence</u>

Figure removed due to copyright restrictions. Please see:

Freeman, Scott. *Biological Science*. Upper Saddle River, NJ: Prentice Hall, 2002. Figure 49-13b. ISBN: 0130819239.



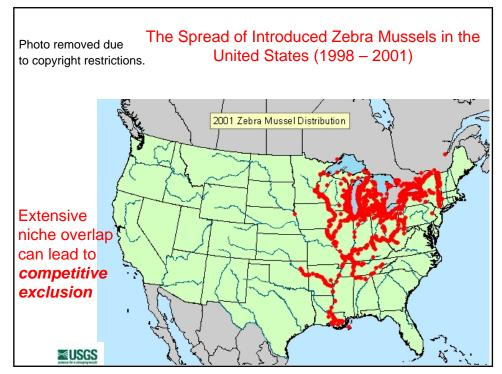
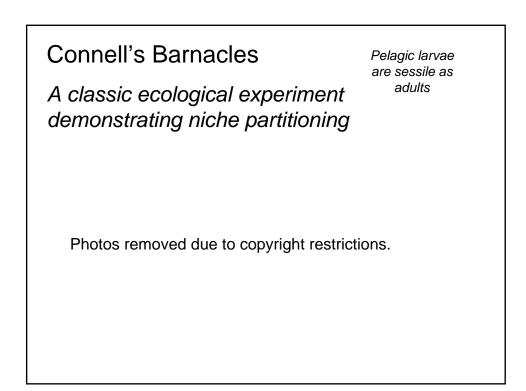


Image taken from USGS Web site: http://www.usgs.gov.



Observed Distributions: Is this due to competition? Or differential tolerance of desiccation?			
Do an Experiment!			
Figure removed due to copyright restrictions.			
Please see:			
Freeman, Scott. Biological Science. Upper Saddle River, NJ:			
Prentice Hall, 2002. Figure 49-15a. ISBN: 0130819239.			

Figure removed due to copyright restrictions. Please see:

Freeman, Scott. *Biological Science*. Upper Saddle River, NJ: Prentice Hall, 2002. Figure 49-15b. ISBN: 0130819239.

Chthamalus survives better without competition.

Figure removed due to copyright restrictions. Please see:

Freeman, Scott. *Biological Science*. Upper Saddle River, NJ: Prentice Hall, 2002. Figure 49-15c. ISBN: 0130819239.

Connell's Barnacles		Pelagic larvae are sessile as adults
Photos removed due to copyright	restrictior	IS.
<i>Balanus</i> outcompetes <i>Chthamalus</i> but is more vulnerable to desiccation	<i>Chthamalus</i> is resistant to desiccation but is outcompeted by <i>Balanus</i>	

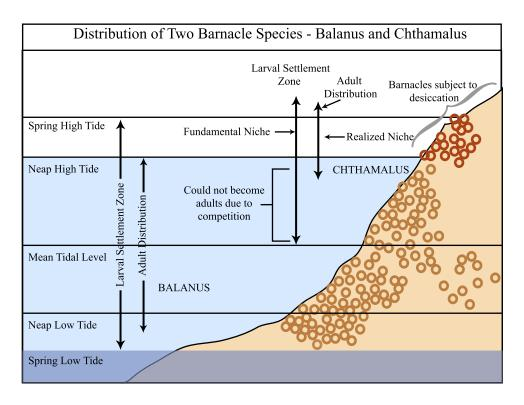
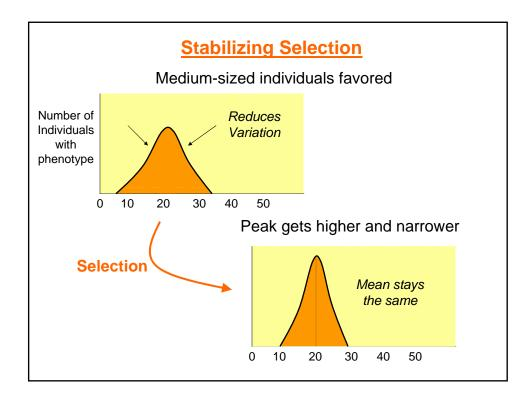
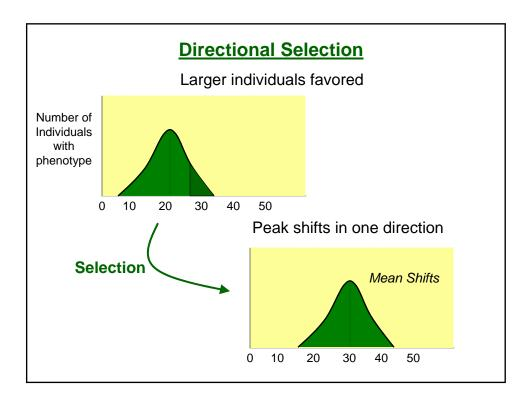
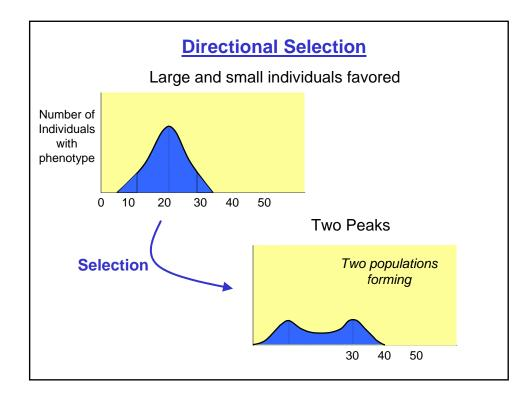
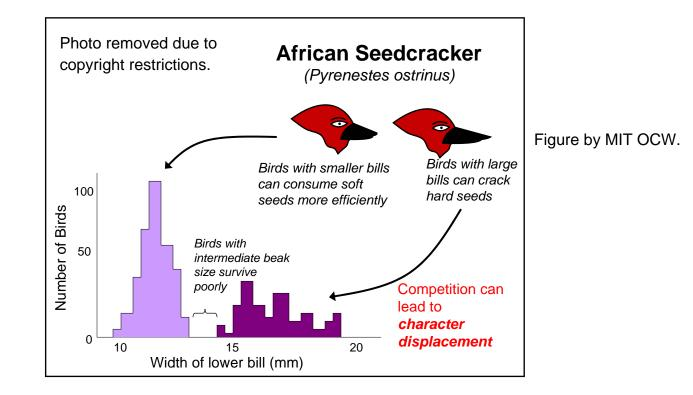


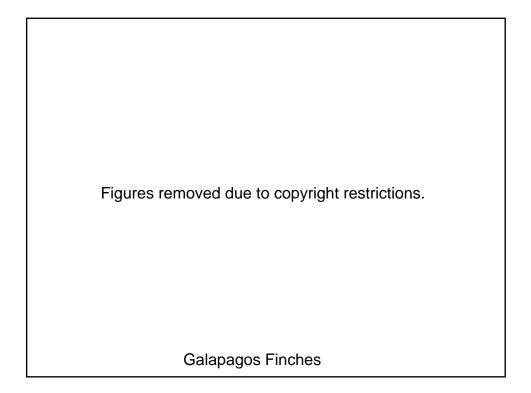
Figure by MIT OCW.














Predation

Figure removed due to copyright restrictions. Please see:

Freeman, Scott. *Biological Science*. Upper Saddle River, NJ: Prentice Hall, 2002, chapter 49. ISBN: 0130819239.

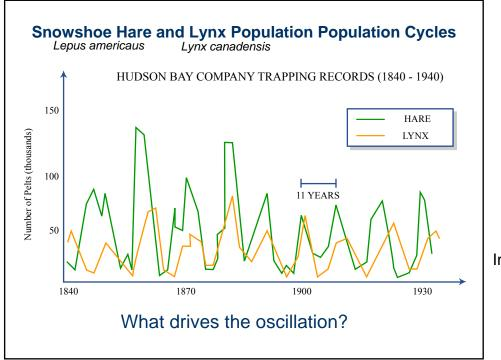


Image by MIT OCW.

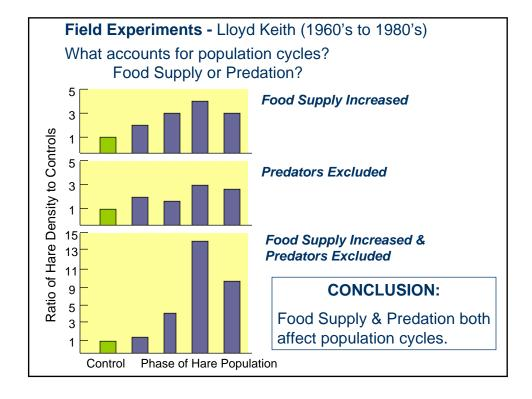


Figure removed due to copyright restrictions.

Please see:

Ricklefs, Robert E. *The Economy of Nature*. New York, NY: W. H. Freeman, November 21, 2000, p. 372. ISBN: 071673883X.

Keystone predator present

Figure removed due to copyright restrictions. Please see: Freeman, Scott. *Biological Science*. Upper Saddle River, NJ:

Prentice Hall, 2002. Figure 49-9 left. ISBN: 0130819239.

Keystone predator absent

Figure removed due to copyright restrictions. Please see:

Freeman, Scott. *Biological Science*. Upper Saddle River, NJ: Prentice Hall, 2002. Figure 49-9 right. ISBN: 0130819239.

Keystone predator present

Figure removed due to copyright restrictions. Please see: Freeman, Scott. *Biological Science*. Upper Saddle River, NJ: Prentice Hall, 2002. Figure 49-10 left. ISBN: 0130819239.

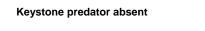
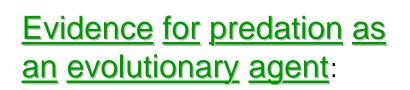
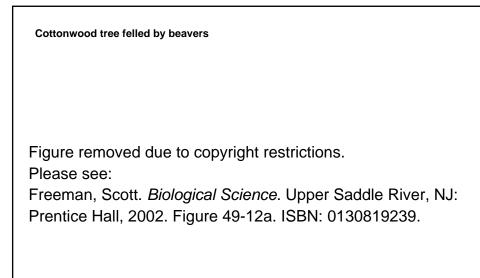


Figure removed due to copyright restrictions. Please see: Freeman, Scott. *Biological Science*. Upper Saddle River, NJ: Prentice Hall, 2002. Figure 49-10 right. ISBN: 0130819239.



- Cryptic Coloration
- Physical and Chemical Defenses
- Mimicry

Photo removed due to copyright restrictions.





Herbivorous larvae have higher survivorship in the face of their own predators (ants) when they have been feeding on resproutedtrees.

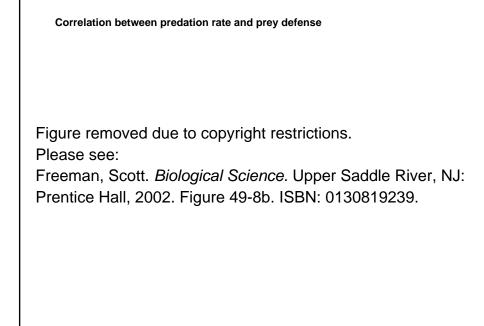
Thus --- Leaf beetle larvae sequester anti-beaver compounds and use them as a defense against ants


Figure removed due to copyright restrictions. Please see:

Freeman, Scott. *Biological Science*. Upper Saddle River, NJ: Prentice Hall, 2002. Figure 49-12c. ISBN: 0130819239.

Inducible Defenses – Only induced in presence of predator

Figure removed due to copyright restrictions. Please see: Freeman, Scott. *Biological Science*. Upper Saddle River, NJ: Prentice Hall, 2002. Figure 49-8a. ISBN: 0130819239.





Weapons

Figure removed due to copyright restrictions.

Please see:

Freeman, Scott. *Biological Science*. Upper Saddle River, NJ: Prentice Hall, 2002. Figure 49-7 lower. ISBN: 0130819239.

Mimicry

Figure removed due to copyright restrictions. Please see:

Freeman, Scott. *Biological Science*. Upper Saddle River, NJ: Prentice Hall, 2002. Figure 49-7 center. ISBN: 0130819239.

Please see:

Wickler, Wolfgang. *Mimicry in plants and animals*. Translated from the German by R. D. Martin. New York, NY: McGraw-Hill, 1968. ISBN: 0070701008.

Photo removed due to copyright restrictions.

Please see:

Wickler, Wolfgang. *Mimicry in plants and animals*. Translated from the German by R. D. Martin. New York, NY: McGraw-Hill, 1968. ISBN: 0070701008.

Camouflage


Figure removed due to copyright restrictions. Please see:

Freeman, Scott. *Biological Science*. Upper Saddle River, NJ: Prentice Hall, 2002. Figure 49-7 upper. ISBN: 0130819239.

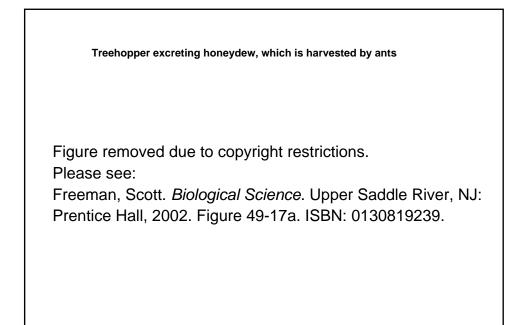


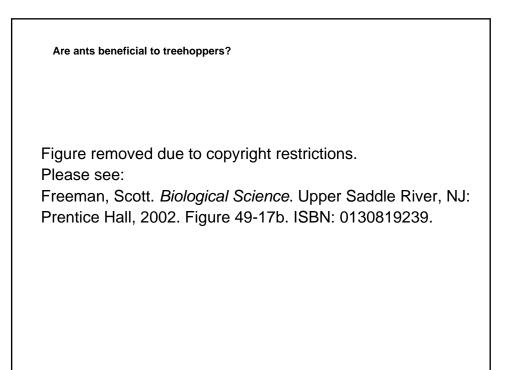
Please see:

Wickler, Wolfgang. *Mimicry in plants and animals*. Translated from the German by R. D. Martin. New York, NY: McGraw-Hill, 1968. ISBN: 0070701008.



Mutualism is a type of interaction that is beneficial to both species involved. It does not involve altruism. The benefits are a by-product of each species' own self-interest. The costs and benefits of mutualism vary widely between partners, over time, and from one area to the next. (Fig. 49.16a–c)





But in years where spiders are less abundant, the ants provide no advantage

Figure removed due to copyright restrictions. Please see: Freeman, Scott. *Biological Science*. Upper Saddle River, NJ: Prentice Hall, 2002. Figure 49-17c. ISBN: 0130819239.



Mutualism between ants and fungus

Figure removed due to copyright restrictions. Please see:

Freeman, Scott. *Biological Science*. Upper Saddle River, NJ: Prentice Hall, 2002. Figure 49-16a. ISBN: 0130819239.

Mutualism between fish

Figure removed due to copyright restrictions.

Please see:

Freeman, Scott. *Biological Science*. Upper Saddle River, NJ: Prentice Hall, 2002. Figure 49-16b. ISBN: 0130819239.

Please see:

Wickler, Wolfgang. *Mimicry in plants and animals*. Translated from the German by R. D. Martin. New York, NY: McGraw-Hill, 1968. ISBN: 0070701008.